Economy Profile

Zambia

Doing Business 2020

Comparing Business
Regulation in

190 Economies



Economy Profile of Zambia

Doing Business 2020 Indicators (in order of appearance in the document)

Starting a business	Procedures, time, cost and paid-in minimum capital to start a limited liability company
Dealing with construction permits	Procedures, time and cost to complete all formalities to build a warehouse and the quality control and safety mechanisms in the construction permitting system
Getting electricity	Procedures, time and cost to get connected to the electrical grid, and the reliability of the electricity supply and the transparency of tariffs
Registering property	Procedures, time and cost to transfer a property and the quality of the land administration system
Getting credit	Movable collateral laws and credit information systems
Protecting minority investors	Minority shareholders' rights in related-party transactions and in corporate governance
Paying taxes	Payments, time, total tax and contribution rate for a firm to comply with all tax regulations as well as postfiling processes
Trading across borders	Time and cost to export the product of comparative advantage and import auto parts
Enforcing contracts	Time and cost to resolve a commercial dispute and the quality of judicial processes
Resolving insolvency	Time, cost, outcome and recovery rate for a commercial insolvency and the strength of the legal framework for insolvency
Employing workers	Flexibility in employment regulation and redundancy cost

About Doing Business

The *Doing Business* project provides objective measures of business regulations and their enforcement across 190 economies and selected cities at the subnational and regional level.

The *Doing Business* project, launched in 2002, looks at domestic small and medium-size companies and measures the regulations applying to them through their life cycle.

Doing Business captures several important dimensions of the regulatory environment as it applies to local firms. It provides quantitative indicators on regulation for starting a business, dealing with construction permits, getting electricity, registering property, getting credit, protecting minority investors, paying taxes, trading across borders, enforcing contracts and resolving insolvency. Doing Business also measures features of employing workers. Although Doing Business does not present rankings of economies on the employing workers indicators or include the topic in the aggregate ease of doing business score or ranking on the ease of doing business, it does present the data for these indicators.

By gathering and analyzing comprehensive quantitative data to compare business regulation environments across economies and over time, *Doing Business* encourages economies to compete towards more efficient regulation; offers measurable benchmarks for reform; and serves as a resource for academics, journalists, private sector researchers and others interested in the business climate of each economy.

In addition, *Doing Business* offers detailed subnational studies, which exhaustively cover business regulation and reform in different cities and regions within a nation. These studies provide data on the ease of doing business, rank each location, and recommend reforms to improve performance in each of the indicator areas. Selected cities can compare their business regulations with other cities in the economy or region and with the 190 economies that *Doing Business* has ranked.

The first *Doing Business* study, published in 2003, covered 5 indicator sets and 133 economies. This year's study covers 11 indicator sets and 190 economies. Most indicator sets refer to a case scenario in the largest business city of each economy, except for 11 economies that have a population of more than 100 million as of 2013 (Bangladesh, Brazil, China, India, Indonesia, Japan, Mexico, Nigeria, Pakistan, the Russian Federation and the United States) where *Doing Business* also collected data for the second largest business city. The data for these 11 economies are a population-weighted average for the 2 largest business cities. The project has benefited from feedback from governments, academics, practitioners and reviewers. The initial goal remains: to provide an objective basis for understanding and improving the regulatory environment for business around the world.

To learn more about *Doing Business* please visit doingbusiness.org

Ease of Doing Business in

Zambia



Region	Sub-Saharan Africa
Income Category	Lower middle income
Population	17,351,822
City Covered	Lusaka





Rankings on Doing Business topics - Zambia



Topic Scores





















Starting a Business (rank)	117
Score of starting a business (0-100)	84.9
Procedures (number)	7
Time (days)	8.5
Cost (number)	34
Paid-in min. capital (% of income per capita)	0.0
Dealing with Construction Permits (rank)	67
Score of dealing with construction permits (0-100)	72.1
Procedures (number)	10
Time (days)	188
Cost (% of warehouse value)	2.3
Building quality control index (0-15)	10.0
Getting Electricity (rank)	129
Score of getting electricity (0-100)	62.1
Procedures (number)	5
Time (days)	117
Cost (% of income per capita)	2,035.6
Reliability of supply and transparency of tariff index (0-8)	4
Registering Property (rank)	149
Score of registering property (0-100)	49.3
Procedures (number)	6
Time (days)	45
Cost (% of property value)	9.5
Quality of the land administration index (0-30)	7.0

Getting Credit (rank)	4
Score of getting credit (0-100)	95.0
Strength of legal rights index (0-12)	11
Depth of credit information index (0-8)	8
Credit registry coverage (% of adults)	0.0
Credit bureau coverage (% of adults)	9.1
Protecting Minority Investors (rank)	72
Score of protecting minority investors	(0-100) 60.0
Extent of disclosure index (0-10)	4.0
Extent of director liability index (0-10)	6.0
Ease of shareholder suits index (0-10)	7.0
Extent of shareholder rights index (0-6) 4.0
Extent of ownership and control index	(0-7) 5.0
Extent of corporate transparency inde	(0-7) 4.0
Paying Taxes (rank)	17
Score of paying taxes (0-100)	88.9
Payments (number per year)	11
Time (hours per year)	158
Total tax and contribution rate (% of pr	ofit) 15.6
Postfiling index (0-100)	85.9

Trading across Borders (rank)	155
Score of trading across borders (0-100)	56.9
Time to export	
Documentary compliance (hours)	96
Border compliance (hours)	120
Cost to export	
Documentary compliance (USD)	200
Border compliance (USD)	370
Time to export	
Documentary compliance (hours)	72
Border compliance (hours)	120
Cost to export	
Documentary compliance (USD)	175
Border compliance (USD)	380
Enforcing Contracts (rank)	130
Score of enforcing contracts (0-100)	50.8
Time (days)	611
Cost (% of claim value)	38.7
Quality of judicial processes index (0-18)	6.5
Resolving Insolvency (rank)	79
Score of resolving insolvency (0-100)	49.3
Recovery rate (cents on the dollar)	51.0
Time (years)	1.0
Cost (% of estate)	9.0
Outcome (0 as piecemeal sale and 1 as going concern)	0
Strength of insolvency framework index (0-16)	7.0

= Starting a Business

This topic measures the number of procedures, time, cost and paid-in minimum capital requirement for a small- to medium-sized limited liability company to start up and formally operate in each economy's largest business city.

To make the data comparable across 190 economies, *Doing Business* uses a standardized business that is 100% domestically owned, has start-up capital equivalent to 10 times the income per capita, engages in general industrial or commercial activities and employs between 10 and 50 people one month after the commencement of operations, all of whom are domestic nationals. Starting a Business considers two types of local limited liability companies that are identical in all aspects, except that one company is owned by 5 married women and the other by 5 married men. The ranking of economies on the ease of starting a business is determined by sorting their scores for starting a business. These scores are the simple average of the scores for each of the component indicators.

The most recent round of data collection for the project was completed in May 2019. See the methodology for more information.

What the indicators measure

Procedures to legally start and formally operate a company (number)

- Preregistration (for example, name verification or reservation, notarization)
- Registration in the economy's largest business city
- Postregistration (for example, social security registration, company seal)
- Obtaining approval from spouse to start a business or to leave the home to register the company
- Obtaining any gender specific document for company registration and operation or national identification card

Time required to complete each procedure (calendar days)

- Does not include time spent gathering information
- Each procedure starts on a separate day (2 procedures cannot start on the same day)
- Procedures fully completed online are recorded as ½ day
- Procedure is considered completed once final document is received
- No prior contact with officials

Cost required to complete each procedure (% of income per capita)

- Official costs only, no bribes
- No professional fees unless services required by law or commonly used in practice

Paid-in minimum capital (% of income per capita)

• Funds deposited in a bank or with third party before registration or up to 3 months after incorporation

Case study assumptions

To make the data comparable across economies, several assumptions about the business and the procedures are used. It is assumed that any required information is readily available and that the entrepreneur will pay no bribes.

The business:

- -Is a limited liability company (or its legal equivalent). If there is more than one type of limited liability company in the economy, the limited liability form most common among domestic firms is chosen. Information on the most common form is obtained from incorporation lawyers or the statistical office.
- -Operates in the economy's largest business city. For 11 economies the data are also collected for the second largest business city.
- -Performs general industrial or commercial activities such as the production or sale to the public of goods or services. The business does not perform foreign trade activities and does not handle products subject to a special tax regime, for example, liquor or tobacco. It is not using heavily polluting production processes.
- -Does not qualify for investment incentives or any special benefits.
- -Is 100% domestically owned.
- -Has five business owners, none of whom is a legal entity. One business owner holds 30% of the company shares, two owners have 20% of shares each, and two owners have 15% of shares each.
- -Is managed by one local director.
- -Has between 10 and 50 employees one month after the commencement of operations, all of them domestic nationals.
- -Has start-up capital of 10 times income per capita.
- -Has an estimated turnover of at least 100 times income per capita.
- -Leases the commercial plant or offices and is not a proprietor of real estate.
- -Has an annual lease for the office space equivalent to one income per capita.
- -ls in an office space of approximately 929 square meters (10,000 square feet).
- -Has a company deed that is 10 pages long.

The owners:

- -Have reached the legal age of majority and are capable of making decisions as an adult. If there is no legal age of majority, they are assumed to be 30 years old.
- -Are in good health and have no criminal record.
- -Are married, the marriage is monogamous and registered with the authorities.
- -Where the answer differs according to the legal system applicable to the woman or man in question (as may be the case in economies where there is legal plurality), the answer used will be the one that applies to the majority of the population.

Starting a Business - Zambia

Standardized Company

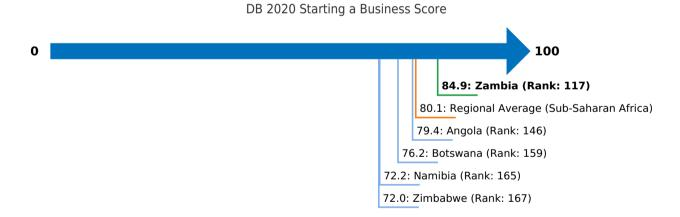
Legal form	Private Company Limited by shares
Paid-in minimum capital requirement	No minimum
City Covered	Lusaka

Indicator	Zambia	Sub-Saharan Africa	OECD high income	Best Regulatory Performance
Procedure - Men (number)	7	7.4	4.9	1 (2 Economies)
Time - Men (days)	8.5	21.5	9.2	0.5 (New Zealand)
Cost - Men (% of income per capita)	34.0	36.3	3.0	0.0 (2 Economies)
Procedure - Women (number)	7	7.5	4.9	1 (2 Economies)
Time - Women (days)	8.5	21.6	9.2	0.5 (New Zealand)
Cost - Women (% of income per capita)	34.0	36.3	3.0	0.0 (2 Economies)
Paid-in min. capital (% of income per capita)	0.0	9.3	7.6	0.0 (120 Economies)

Figure - Starting a Business in Zambia - Score

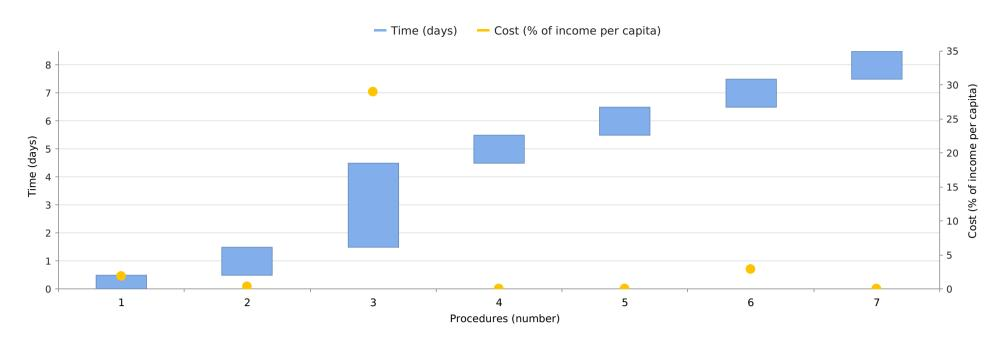


Figure - Starting a Business in Zambia and comparator economies - Ranking and Score



Note: The ranking of economies on the ease of starting a business is determined by sorting their scores for starting a business. These scores are the simple average of the scores for each of the component indicators.

Figure - Starting a Business in Zambia - Procedure, Time and Cost



^{*}This symbol is shown beside procedure numbers that take place simultaneously with the previous procedure.

Note: Online procedures account for 0.5 days in the total time calculation. For economies that have a different procedure list for men and women, the graph shows the time for women. For more information on methodology, see the *Doing Business* website (http://doingbusiness.org/en/methodology). For details on the procedures reflected here, see the summary below.

Details - Starting a Business in Zambia - Procedure, Time and Cost

No.	Procedures	Time to Complete	Associated Costs
1	Check the company name for uniqueness Agency: Patent and Companies Registration Agency (PACRA) Name clearance is a process of checking for the availability of a proposed company or business name. It is done to ensure that the proposed name does not exist or is not confusingly similar or misleading to the public. An application for approval of a name can be made in writing or on a name clearance form (Companies Form 1 – Application for name clearance). The name clearance and reservation can be done at the Patent And Companies Registration Agency (PACRA) and also online on PACRA's website.	Less than one day (online procedure)	ZMW 90 for name search and clearance and ZMW 200 for name reservation
2	Have a Commissioner of Oaths sign Companies Form 11 (Declaration of Compliance) Agency: Commissioner of Oaths Section 9 of the Companies Act Cap 388 of the Laws of Zambia enacted in 1994 requires that Companies Form 11 (Declaration of Compliance) must be commissioned by a Commissioner of Oath. The cost varies based on the Commissioner. A Commissioner for Oath who has an office next to PACRA head office charges ZMK 20 to Commission the Companies Form 11, others typically between ZMK 30 - ZMK 80. Other Commissioners for Oath such as bank managers and Commissioners from courts do not charge for this service. They offer this service free of charge.	1 day	ZMW 50 on average
3	Register the company Agency: Patent and Companies Registration Agency (PACRA) The registrar is located at the PACRA. PACRA is a stand-alone office with a customer service center, where the applicant submits the completed Form 2: Application for Incorporation, Form 5: Declaration of Consent to act as a Director or Secretary, and Form 11: Declaration of compliance. He or she then receives a case number to track the application status and pays the fees at the cashier. At the end of the process, the applicant obtains the certificate of incorporation and the certificate of share capital. As of March 2019, the fees payable to PACRA are as follows: - Registration Fee: 2.5% of nominal capital (with a minimum fee of ZMW 375) - Certificate of Incorporation: ZMW 150.00 - Certificate of Share Capital: ZMW 175.00 - Declaration of Consent: ZMW 150.00 - Declaration of compliance: ZMW 150.00 Online registration of a Private Company Limited by Shares with Minimum Nominal Capital ZMW 15,000 is ZMW 925.00	3 days	see procedure details
4	Obtain a tax payer's tax number Agency: Zambia Revenue Authority To obtain a VAT tax number at the Zambia Revenue Authority (ZRA), promoters must file the Certificate of Incorporation.	1 day	no charge
5	Register for Social Security Agency: National Pensions Scheme Authority In order to register with the National Pension Scheme Authority, the applicant must file an Employer Registration form and attach a copy of the company's Certificate of Incorporation. The employees must complete a membership registration form and attach copies of their National Registration Cards. NAPSA, ZRA and PACRA have connected their systems to the One Stop Shop integrated System (OSS) where information can be shared among the three agencies. The system's implementation process is still ongoing.	1 day	no charge
6	Pay business levy Agency: Lusaka City Council All businesses are required to pay a business levy to commence business activities.	1 day	ZMW 450
7	Register for VAT Agency: Zambia Revenue Authority The VAT registration annual turnover threshold is ZMK 800,000 per the VAT Act Cap 331 and Regulations.	1 day	no charge

[⇉]Takes place simultaneously with previous procedure.



Dealing with Construction Permits

This topic tracks the procedures, time and cost to build a warehouse—including obtaining necessary the licenses and permits, submitting all required notifications, requesting and receiving all necessary inspections and obtaining utility connections. In addition, the Dealing with Construction Permits indicator measures the building quality control index, evaluating the quality of building regulations, the strength of quality control and safety mechanisms, liability and insurance regimes, and professional certification requirements. The most recent round of data collection was completed in May 2019. See the methodology for more information

What the indicators measure

Procedures to legally build a warehouse (number)

- Submitting all relevant documents and obtaining all necessary clearances, licenses, permits and certificates
- Submitting all required notifications and receiving all necessary inspections
- Obtaining utility connections for water and sewerage
- Registering and selling the warehouse after its completion

Time required to complete each procedure (calendar days)

- Does not include time spent gathering information
- Each procedure starts on a separate day—though procedures that can be fully completed online are an exception to this rule
- Procedure is considered completed once final document is received
- No prior contact with officials

Cost required to complete each procedure (% of income per capita)

Official costs only, no bribes

Building quality control index (0-15)

- Quality of building regulations (0-2)
- Quality control before construction (0-1)
- Quality control during construction (0-3)
- Quality control after construction (0-3)
- Liability and insurance regimes (0-2)
- Professional certifications (0-4)

Case study assumptions

To make the data comparable across economies, several assumptions about the construction company, the warehouse project and the utility connections are used.

The construction company (BuildCo):

- Is a limited liability company (or its legal equivalent) and operates in the economy's largest business city. For 11 economies the data are also collected for the second largest business city.
- Is 100% domestically and privately owned; has five owners, none of whom is a legal entity. Has a licensed architect and a licensed engineer, both registered with the local association of architects or engineers. BuildCo is not assumed to have any other employees who are technical or licensed experts, such as geological or topographical experts.
- Owns the land on which the warehouse will be built and will sell the warehouse upon its completion.

The warehouse:

- Will be used for general storage activities, such as storage of books or stationery.
- Will have two stories, both above ground, with a total constructed area of approximately 1,300.6 square meters (14,000 square feet). Each floor will be 3 meters (9 feet, 10 inches) high and will be located on a land plot of approximately 929 square meters (10,000 square feet) that is 100% owned by BuildCo, and the warehouse is valued at 50 times income per capita.
- Will have complete architectural and technical plans prepared by a licensed architect. If preparation of the plans requires such steps as obtaining further documentation or getting prior approvals from external agencies, these are counted as procedures.
- Will take 30 weeks to construct (excluding all delays due to administrative and regulatory requirements).

The water and sewerage connections:

- Will be 150 meters (492 feet) from the existing water source and sewer tap. If there is no water delivery infrastructure in the economy, a borehole will be dug. If there is no sewerage infrastructure, a septic tank in the smallest size available will be installed or built.
- Will have an average water use of 662 liters (175 gallons) a day and an average wastewater flow of 568 liters (150 gallons) a day. Will have a peak water use of 1,325 liters (350 gallons) a day and a peak wastewater flow of 1,136 liters (300 gallons) a day.
- Will have a constant level of water demand and wastewater flow throughout the year; will be 1 inch in diameter for the water connection and 4 inches in diameter for the sewerage connection.

Dealing with Construction Permits - Zambia

Standardized Warehouse


Estimated value of warehouse	ZMW 783,482.40
City Covered	Lusaka

Indicator	Zambia	Sub-Saharan Africa	OECD high income	Best Regulatory Performance
Procedures (number)	10	15.1	12.7	None in 2018/19
Time (days)	188	145.4	152.3	None in 2018/19
Cost (% of warehouse value)	2.3	8.9	1.5	None in 2018/19
Building quality control index (0-15)	10.0	8.9	11.6	15.0 (6 Economies)

Figure - Dealing with Construction Permits in Zambia - Score

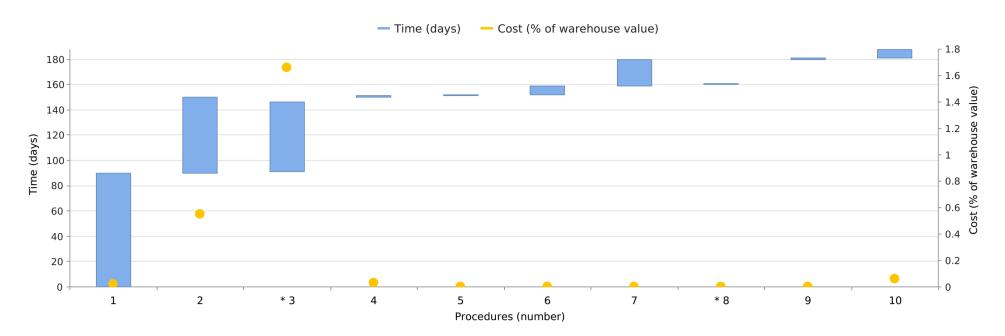


Figure - Dealing with Construction Permits in Zambia and comparator economies - Ranking and Score



Note: The ranking of economies on the ease of dealing with construction permits is determined by sorting their scores for dealing with construction permits. These scores are the simple average of the scores for each of the component indicators.

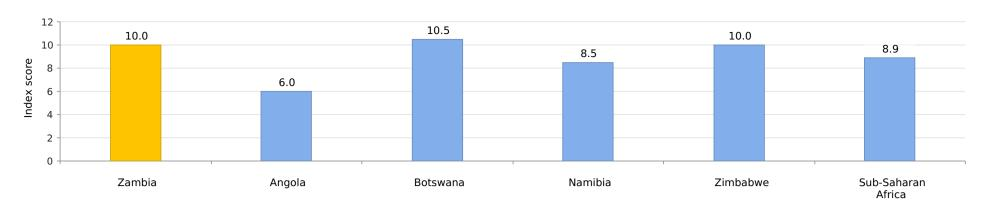
Figure - Dealing with Construction Permits in Zambia - Procedure, Time and Cost



^{*}This symbol is shown beside procedure numbers that take place simultaneously with the previous procedure.

Note: Online procedures account for 0.5 days in the total time calculation. For economies that have a different procedure list for men and women, the graph shows the time for women. For more information on methodology, see the *Doing Business* website (http://doingbusiness.org/en/methodology). For details on the procedures reflected here, see the summary below.

Figure - Dealing with Construction Permits in Zambia and comparator economies - Measure of Quality



Details - Dealing with Construction Permits in Zambia - Procedure, Time and Cost

No.	Procedures	Time to Complete	Associated Costs
1	Obtain certified copy of property title from the Ministry of Lands Agency: Ministry of Lands, Natural Resources and Environmental Protection A certified copy of the property title must be obtained from the Ministry of Lands. They will stamp the copy upon receipt to indicate that it is a true copy.	90 days	ZMW 150
2	Obtain building permit from the Municipal Authority (City Development Department)	60 days	ZMW 4,331

Obtain building permit from the Municipal Authority (City Development Department)

Agency: Lusaka City Council

The approval permit is valid for 6 months and may be extended for another 6 months. The following documents are required to obtain a building permit:

- 4 copies of technical drawings which include:
- 1. Floor plan
- 2. Foundation plan
- 3. Elevations
- 4. Roof Plan
- 5. Door and window schedule
- 6. Site plan
- 7. Block Plan
- 8. Cross section
- 9. Structural drawing for multi-story structures
- Certified copy of ownership of the plot
- Complete application form
- Copy of receipts for scrutiny and stage inspection fees

The pertinent project documents are circulated for clearance and approval among the following departments:

- Fire Department
- Environmental Council
- Health Department
- Water Authority

The application for a building permit is scrutinized by all departments of the local authority noted above. The procedure includes inspections. Approximately once a month, the different agencies meet to approve the permits. The statutory time limit for approval of a building permit is 90 days, after which, legally, the company only has to notify the municipality and start construction. Most of the permits are granted on the first application. The payment is KR 3.33 per square meter, assuming the warehouse is considered a 'light construction.'

All inspections mentioned are required by the General Authorities Bylaws to take place on the site. In practice, however, most are done administratively. The only departments that might go on site are the Environmental Council and, to a lesser degree, the Sewerage Department. More often than not, these departments do not check the site because they already know where it is located and what it is equipped with. If the Environmental Council ever inspects the site, it would not need to notify the constructor unless it needed to resolve some issues with BuildCo present.

⇉ 3 Submit Project Brief and receive approval from the Environmental Council 55 days ZMW 13,000 Agency: Zambia Environmental Management Agency A Project Brief (12 copies) must be submitted to the Environmental Council. The brief must specify the noise levels, heat, radioactivity, emissions, and environmental effects (Environmental and Pollution Act CAP 204). For a simple warehouse project, the report can be prepared in-house.

4 Inform the Local Authority of the beginning of construction and receive inspection of foundation works

Agency: Engineering Department of the Local Authority

The Council has introduced an inspection fee through the Engineering Department. This covers transportation for inspectors. The inspection usually takes place within 1 -- 2 hours. This is a oneoff payment and covers all inspections.

Request and receive inspection of concrete works 5

Agency: Engineering Department of the Local Authority

Although there is no additional charge, the transport costs of the Engineering Department are usually provided by the builder. The inspection involves quality checks of materials and procedures (1 -- 2 hours).

1 day

1 day

no charge

ZMW 200

6	Request opinions on project completion (final inspection) Agency: Fire Department, Public Health Department and Building Inspectorate There is one joint inspection by the Fire Department, Public Health Department and Building Inspectorate. This final joint inspection is done as a prerequisite to obtaining the occupancy permit. BuildCo must inform the Building Inspectorate of the completion of the construction and they organize the joint inspection. Sometimes this requires significant follow up but generally it takes 1 week to organize and the inspection itself is done in 1 day. If the final inspection goes well (the building is built according to design, safety of building is according to standards etc.), the Public Health Department will then issue the occupancy permit.	7 days	no charge
7	Obtain completion certificate / occupancy permit Agency: Public Health Department	21 days	no charge
 3 8	Request water and sewerage services and inspection Agency: Lusaka Water and Sewerage Company Limited In order to obtain a new connection, the developer fills out the Water and Sewer connection application forms at any of the Customer Service Centers and attach a survey diagram. After review and site inspection, a quotation is provided to the developer.	1 day	no charge
9	Receive site inspection by the water authority Agency: Lusaka Water and Sewerage Company Limited	1 day	no charge
10	Obtain water and sewerage connection Agency: Lusaka Water and Sewerage Company Limited For commercial customers, an account opening form is obtained from any customer service center and copy of Title deed or proof of Ownership and copy of Certificate of Incorporation (if applicable) is attached, and submitted to Lusaka Water and Sewerage Company Ltd.	7 days	ZMW 500

 $[\]Rightarrow$ Takes place simultaneously with previous procedure.

Zambia

Details - Dealing with Construction Permits in Zambia - Measure of Quality

	Answer	Score
Building quality control index (0-15)		10.0
Quality of building regulations index (0-2)		2.0
How accessible are building laws and regulations in your economy? (0-1)	Available online; Free of charge.	1.0
Which requirements for obtaining a building permit are clearly specified in the building regulations or on any accessible website, brochure or pamphlet? (0-1)	List of required documents; Fees to be paid; Required preapprovals.	1.0
Quality control before construction index (0-1)		1.0
Which third-party entities are required by law to verify that the building plans are in compliance with existing building regulations? (0-1)	Licensed architect; Licensed engineer.	1.0
Quality control during construction index (0-3)		1.0
What types of inspections (if any) are required by law to be carried out during construction? (0-2)	Inspections at various phases.	1.0
Do legally mandated inspections occur in practice during construction? (0-1)	Mandatory inspections are not always done in practice during construction; Mandatory inspections are done most of the time during construction.	0.0
Quality control after construction index (0-3)		2.0
Is there a final inspection required by law to verify that the building was built in accordance with the approved plans and regulations? (0-2)	Yes, final inspection is done by government agency; Final inspection is not required by law.	2.0
Do legally mandated final inspections occur in practice? (0-1)	Final inspection does not always occur in practice.	0.0
Liability and insurance regimes index (0-2)		0.0
Which parties (if any) are held liable by law for structural flaws or problems in the building once it is in use (Latent Defect Liability or Decennial Liability)? (0-1)	No party is held liable under the law.	0.0
Which parties (if any) are required by law to obtain an insurance policy to cover possible structural flaws or problems in the building once it is in use (Latent Defect Liability Insurance or Decennial Insurance)? (0-1)	No party is required by law to obtain insurance .	0.0
Professional certifications index (0-4)		4.0
What are the qualification requirements for the professional responsible for verifying that the architectural plans or drawings are in compliance with existing building regulations? (0-2)	Minimum number of years of experience; University degree in architecture or engineering; Being a registered architect or engineer; Passing a certification exam.	2.0
What are the qualification requirements for the professional who supervises the construction on the ground? (0-2)	Minimum number of years of experience; University degree in engineering, construction or construction management; Being a registered architect or engineer; Passing a certification exam.	2.0

Ę.

Getting Electricity

This topic measures the procedures, time and cost required for a business to obtain a permanent electricity connection for a newly constructed warehouse. Additionally, the reliability of supply and transparency of tariffs index measures reliability of supply, transparency of tariffs and the price of electricity. The most recent round of data collection for the project was completed in May 2019. See the methodology for more information.

What the indicators measure

Procedures to obtain an electricity connection (number)

- Submitting all relevant documents and obtaining all necessary clearances and permits
- Completing all required notifications and receiving all necessary inspections
- Obtaining external installation works and possibly purchasing material for these works
- Concluding any necessary supply contract and obtaining final supply

Time required to complete each procedure (calendar days)

- Is at least 1 calendar day
- Each procedure starts on a separate day
- Does not include time spent gathering information
- Reflects the time spent in practice, with little follow-up and no prior contact with officials

Cost required to complete each procedure (% of income per capita)

- Official costs only, no bribes
- Value added tax excluded

The reliability of supply and transparency of tariffs index (0-8)

- Duration and frequency of power outages (0-3)
- Tools to monitor power outages (0-1)
- Tools to restore power supply (0-1)
- Regulatory monitoring of utilities' performance (0-1)
- Financial deterrents limiting outages (0-1)
- Transparency and accessibility of tariffs (0-1)

Price of electricity (cents per kilowatt-hour)*

 Price based on monthly bill for commercial warehouse in case study

*Note: *Doing Business* measures the price of electricity, but it is not included in the ease of doing business score nor in the ranking on the ease of getting electricity.

Case study assumptions

To make the data comparable across economies, several assumptions about the warehouse, the electricity connection and the monthly consumption are used.

The warehouse:

- Is owned by a local entrepreneur and is used for storage of goods.
- Is located in the economy's largest business city. For 11 economies the data are also collected for the second largest business city.
- Is located in an area where similar warehouses are typically located and is in an area with no physical constraints. For example, the property is not near a railway.
- Is a new construction and is being connected to electricity for the first time.
- Has two stories with a total surface area of approximately 1,300.6 square meters (14,000 square feet). The plot of land on which it is built is 929 square meters (10,000 square feet).

The electricity connection:

- Is a permanent one with a three-phase, four-wire Y connection with a subscribed capacity of 140-kilo-volt-ampere (kVA) with a power factor of 1, when 1 kVA = 1 kilowatt (kW).
- Has a length of 150 meters. The connection is to either the low- or medium-voltage distribution network and is either overhead or underground, whichever is more common in the area where the warehouse is located and requires works that involve the crossing of a 10-meter road (such as by excavation or overhead lines) but are all carried out on public land. There is no crossing of other owners' private property because the warehouse has access to a road.
- Does not require work to install the internal wiring of the warehouse. This has already been completed up to and including the customer's service panel or switchboard and the meter base.

The monthly consumption:

- It is assumed that the warehouse operates 30 days a month from 9:00 a.m. to 5:00 p.m. (8 hours a day), with equipment utilized at 80% of capacity on average and that there are no electricity cuts (assumed for simplicity reasons) and the monthly energy consumption is 26,880 kilowatt-hours (kWh); hourly consumption is 112 kWh.
- If multiple electricity suppliers exist, the warehouse is served by the cheapest supplier.
- Tariffs effective in January of the current year are used for calculation of the price of electricity for the warehouse. Although January has 31 days, for calculation purposes only 30 days are used.

Getting Electricity - Zambia

Standardized Connection

Name of utility	Zambia Electricity Supply Corporation Ltd. (ZESCO)
Price of electricity (US cents per kWh)	4.6
City Covered	Lusaka

Indicator	Zambia	Sub-Saharan Africa	OECD high income	Best Regulatory Performance
Procedures (number)	5	5.2	4.4	3 (28 Economies)
Time (days)	117	109.6	74.8	18 (3 Economies)
Cost (% of income per capita)	2035.6	3,187.5	61.0	0.0 (3 Economies)
Reliability of supply and transparency of tariff index (0-8)	4	1.6	7.4	8 (26 Economies)

Figure - Getting Electricity in Zambia - Score

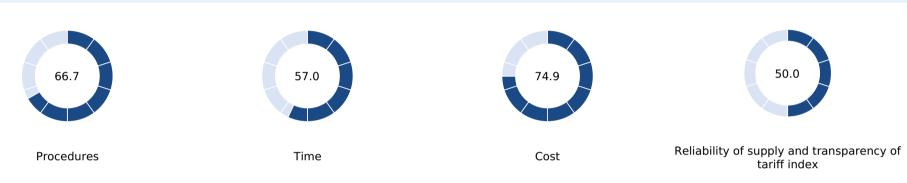
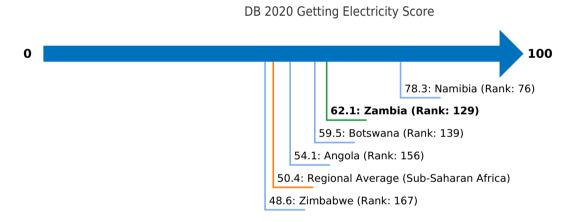
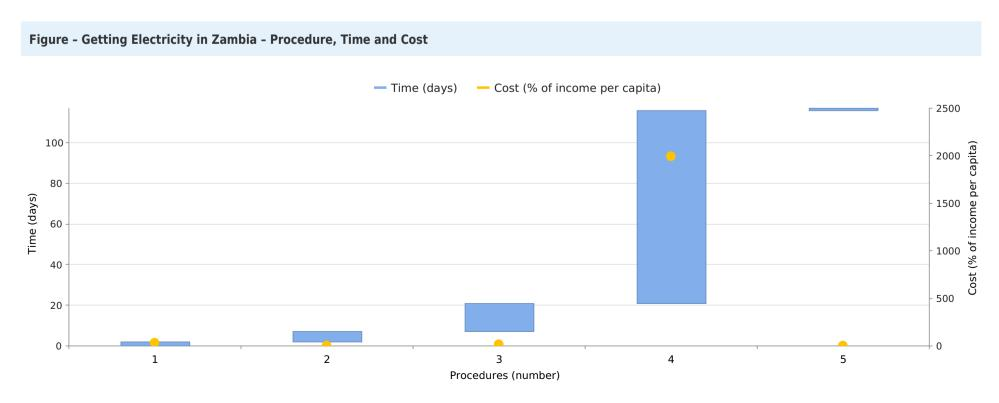


Figure - Getting Electricity in Zambia and comparator economies - Ranking and Score



Note: The ranking of economies on the ease of getting electricity is determined by sorting their scores for getting electricity. These scores are the simple average of the scores for all the component indicators except the price of electricity.

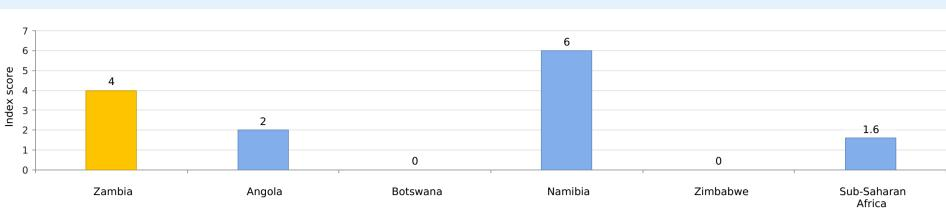


^{*}This symbol is shown beside procedure numbers that take place simultaneously with the previous procedure.

Note: Online procedures account for 0.5 days in the total time calculation. For economies that have a different procedure list for men and women, the graph shows the time for women. For more information on methodology, see the *Doing Business* website (http://doingbusiness.org/en/methodology). For details on the procedures

reflected here, see the summary below.

Figure - Getting Electricity in Zambia and comparator economies - Measure of Quality



Details - Getting Electricity in Zambia - Procedure, Time and Cost

No.	Procedures	Time to Complete	Associated Costs
1	Submit application to Zesco Limited and await estimate Agency: Zesco Limited An application cannot be submitted online. The customer has to visit any Customer Service Center or Zesco's office and collect two forms: the Customer Application Form and the Supply Inquiry Form, free of charge. Attached to the applications, the customer must submit the following documents: Title Deeds or Certification of Title - A legal document that reflects ownership of property as well as all details of the property in question Letter of Offer from Local Authority, Ministry of Lands, Natural Resources and Environment Protection or Traditional Establishment (Where Applicable) - A document showing legal approval from the respective authority. Identification Documents - Documents that reflect national registration i.e. National Registration Card for individuals and Certificate of Registration for Companies (Drivers License and Passport may also be used) Sketch map for location of the site	2 calendar days	USD 436.96
2	Receive external inspection by Zesco Limited Agency: Zesco Limited Once the application has been received, Zesco will conduct an external inspection to do a cost estimate for the works. It is not a requirement for the customer to be present during this inspection. Once the inspection is complete, Zesco will give a cost estimate to the client.	5 calendar days	ZMW 0
3	Obtain excavation permit from Lusaka City Council Agency: Lusaka City Council The customer has to obtain an excavation permit from the Lusaka City Council for the underground connection. The utility however facilitates the process as Zesco is more familiar with the procedures of dealing with excavation permits than the client.	14 calendar days	ZMW 2,200
4	Accept estimate and await completion of external works by Zesco Limited Agency: Zesco Limited Zesco is in charge of the external connection works and will also provide the material. Once the quotation has been paid, Zesco will proceed with the external works, however this will take some times as Zesco must gather all the materials and make the necessary preparation.	95 calendar days	ZMW 311,990
5	Receive internal inspection, meter installation and final connection by Zesco Limited Agency: Zesco Limited Zesco will conduct an internal wiring of the warehouse and it is recommended that the electrical contractor be present. Zesco will initiate a test and if it is found that the internal wiring is not up to the standards set by Zesco, a fail test certificate will be issued. The electrician in charge of the internal wiring does not have to be licensed and/or registered with Zesco. The internal inspection is a necessary condition for opening the meter. Once the team verified that your internal wiring is correctly done they pass over the documents to the team in charge of meter installation. Zesco will notify the customer and the electrical contractor when the metering department will be installing the meter. Both the customer and the electrician must be present on that day.	1 calendar day	ZMW 0

[⇒]Takes place simultaneously with previous procedure.

Details - Getting Electricity in Zambia - Measure of Quality

	Answer
Reliability of supply and transparency of tariff index (0-8)	4
Total duration and frequency of outages per customer a year (0-3)	0
System average interruption duration index (SAIDI)	51.2
System average interruption frequency index (SAIFI)	4.9
What is the minimum outage time (in minutes) that the utility considers for the calculation of SAIDI/SAIFI	5.0
Mechanisms for monitoring outages (0-1)	1
Does the distribution utility use automated tools to monitor outages?	Yes
Mechanisms for restoring service (0-1)	1
Does the distribution utility use automated tools to restore service?	Yes
Regulatory monitoring (0-1)	1
Does a regulator—that is, an entity separate from the utility—monitor the utility's performance on reliability of supply?	Yes
Financial deterrents aimed at limiting outages (0-1)	0
Does the utility either pay compensation to customers or face fines by the regulator (or both) if outages exceed a certain cap?	No
Communication of tariffs and tariff changes (0-1)	1
Are effective tariffs available online?	Yes
Link to the website, if available online	http://www.zesco.co.zm/c ustomerCare/tariffs
Are customers notified of a change in tariff ahead of the billing cycle?	Yes

Note:

If the duration and frequency of outages is 100 or less, the economy is eligible to score on the Reliability of supply and transparency of tariff index.

If the duration and frequency of outages is not available, or is over 100, the economy is not eligible to score on the index.

If the minimum outage time considered for SAIDI/SAIFI is over 5 minutes, the economy is not eligible to score on the index.



Registering Property

This topic examines the steps, time and cost involved in registering property, assuming a standardized case of an entrepreneur who wants to purchase land and a building that is already registered and free of title dispute. In addition, the topic also measures the quality of the land administration system in each economy. The quality of land administration index has five dimensions: reliability of infrastructure, transparency of information, geographic coverage, land dispute resolution, and equal access to property rights. The most recent round of data collection for the project was completed in May 2019. See the methodology for more information.

What the indicators measure

Procedures to legally transfer title on immovable property (number)

- Preregistration procedures (for example, checking for liens, notarizing sales agreement, paying property transfer taxes)
- Registration procedures in the economy's largest business city.
- Postregistration procedures (for example, filling title with municipality)

Time required to complete each procedure (calendar days)

- Does not include time spent gathering information
- Each procedure starts on a separate day though procedures that can be fully completed online are an exception to this rule
- Procedure is considered completed once final document is received
- No prior contact with officials

Cost required to complete each procedure (% of property value)

- Official costs only (such as administrative fees, duties and taxes).
- Value Added Tax, Capital Gains Tax and illicit payments are excluded

Quality of land administration index (0-30)

- Reliability of infrastructure index (0-8)
- Transparency of information index (0-6)
- Geographic coverage index (0-8)
- Land dispute resolution index (0-8)
- Equal access to property rights index (-2-0)

Case study assumptions

To make the data comparable across economies, several assumptions about the parties to the transaction, the property and the procedures are used.

The parties (buyer and seller):

- Are limited liability companies (or the legal equivalent).
- Are located in the periurban (that is, on the outskirts of the city but still within its official limits) area of the economy's largest business city. For 11 economies the data are also collected for the second largest business city.
- Are 100% domestically and privately owned.
- Perform general commercial activities.

The property (fully owned by the seller):

- Has a value of 50 times income per capita, which equals the sale price.
- Is fully owned by the seller.
- Has no mortgages attached and has been under the same ownership for the past 10 years.
- Is registered in the land registry or cadastre, or both, and is free of title disputes.
- Is located in a periurban commercial zone (that is, on the outskirts of the city but still within its official limits), and no rezoning is required.
- Consists of land and a building. The land area is 557.4 square meters (6,000 square feet). A twostory warehouse of 929 square meters (10,000 square feet) is located on the land. The warehouse is 10 years old, is in good condition, has no heating system and complies with all safety standards, building codes and legal requirements. The property, consisting of land and building, will be transferred in its entirety.
- Will not be subject to renovations or additional construction following the purchase.
- Has no trees, natural water sources, natural reserves or historical monuments of any kind.
- Will not be used for special purposes, and no special permits, such as for residential use, industrial plants, waste storage or certain types of agricultural activities, are required.
- Has no occupants, and no other party holds a legal interest in it.

Registering Property - Zambia

Indicator	Zambia	Sub-Saharan Africa	OECD high income	Best Regulatory Performance
Procedures (number)	6	6.1	4.7	1 (5 Economies)
Time (days)	45	51.6	23.6	1 (2 Economies)
Cost (% of property value)	9.5	7.3	4.2	0.0 (Saudi Arabia)
Quality of the land administration index (0-30)	7.0	9.0	23.2	None in 2018/19

Figure - Registering Property in Zambia - Score

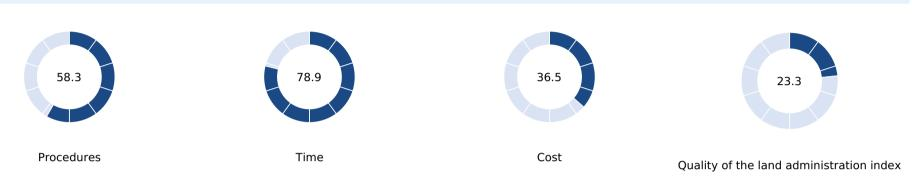

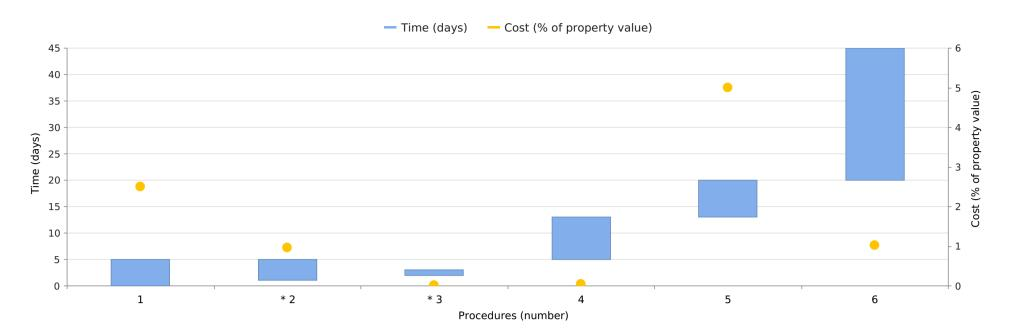


Figure - Registering Property in Zambia and comparator economies - Ranking and Score



Note: The ranking of economies on the ease of registering property is determined by sorting their scores for registering property. These scores are the simple average of the scores for each of the component indicators.

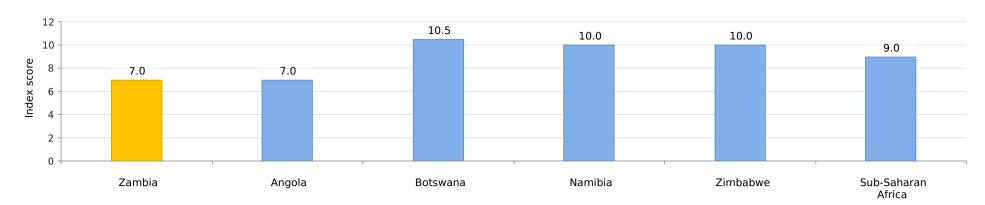
Figure - Registering Property in Zambia - Procedure, Time and Cost



^{*}This symbol is shown beside procedure numbers that take place simultaneously with the previous procedure.

Note: Online procedures account for 0.5 days in the total time calculation. For economies that have a different procedure list for men and women, the graph shows the time for women. For more information on methodology, see the *Doing Business* website (http://doingbusiness.org/en/methodology). For details on the procedures reflected here, see the summary below.

Figure - Registering Property in Zambia and comparator economies - Measure of Quality



Details - Registering Property in Zambia - Procedure, Time and Cost

No.	Procedures	Time to Complete	Associated Costs
1	Lawyer drafts the sale agreement, which is exchanged between buyer and seller <i>Agency</i> : Lawyer In practice, both the seller and purchaser employ a lawyer for the transaction. The fees are negotiable, but cannot legally exceed 10%.	5 days	ZMW 19,587.06; (2.5% of the property value)
⇒ 2	The Seller requests a valuation report Agency: Land Valuer or Land Surveyor For properties valued at over 500,000 kwacha, it is necessary to submit a valuation report to the Zambia Revenue Authority in order to settle the property transfer tax. A copy of the title deed is required to obtain the valuation report. During the inspection, the valuer or land surveyor carries out a physical inspection of the property. They will provide the current market value of the property in the report according to their inspection.	4 days	ZMW 7,500
⇒ 3	Lawyer obtains a non-encumbrance certificate Agency: Registry of Lands and Deeds The search is conducted at the Registry of Lands and Deeds. The interested parties can conduct an electronic search that provides basic information about the land, the owner of the lease, and the date of ownership of the lease. The most common search is to obtain a computer printout of the registration file. This print out includes the history of the property from the first day when it was registered as a title deed, any sub-divisions, owners, transfers, if there are any liens or mortgages, if it has been discharged and the size, and if there are any caveats. In order to get more detailed information, a manual search needs to be conducted. For this search, the lawyer must go directly to the Lands and Deeds Registry to search for the history of the plot and the relevant documents.	1 day	ZMW 41.7; (139 Fee Units x 0.3 Fee Unit Value)
4	The seller applies for the state's consent to assign Agency: Commissioner of Lands The Commissioner of Lands will verify that the property can be transferred, by checking if ground rent has been paid, and who is buying. The land in Zambia belongs to the State, and can only be purchased by Zambians, Zambian companies, established residents or investors. This application is lodged with the Commissioner of Lands and if all ground rent has been settled and all application papers are in order, the Commissioner of Lands will issue the consent to assign. While the state's consent to assign application is being processed, the buyer and seller can finalize the deed of assignment, but the sale price stated will be subject to the state's consent for the sale at that price. The documentation shall include: (i) the consent application, (ii) consent fees, (iii) buyer's details such as nationality, address, etc.	8 days	ZMW 333.6; (1112 Fee units x 0.3 Fee Unit value)
5	The seller settles the Property Transfer Tax with the Zambian Revenue Authority (ZRA) Agency: Zambian Revenue Authority The Property Transfer Tax Act, CAP340, provides that Property Transfer Tax (PTT) is charged upon and collected from, the person transferring the property (transferor) on the Realizable Value (i.e. open market value or contract price, whichever is higher). The Property Transfer Tax (Amendment) Act, of 2015, has reduced the tax rate to 5% of the Realizable Value, effective from January 1st, 2016. The Zambian Revenue Authority assesses if the value of the property is correctly stated in the deed of assignment and then it will produce a clearance certificate which is valid for six months. The tax is payable by the transferor. PTT filings require the following documentation: • NRC/Certificate of Incorporation of both the Buyer & Seller; • State/Council Consent (obtained in Procedure 3); • Seller's TPIN #; • Contract of Sale/Deed of Gift or Transfer (obtained in Procedure 1); • Lawyer's Stamp (where dealing as an Advocate of either party); • Valuation Report (for all transactions above ZMW 500,000).	7 days	ZMW 39,174.12; (5% of the consideration of the transaction or the value of the property, whichever is higher.)
	Both a receipt for the payment of the Property Transfer Tax and the Tax Clearance Certificate are obtained in this step.		

The purchaser lodges the assignment for registration at the Lands and Deeds Registry to complete the process

Agency: Registry of Lands and Deeds

The documentation shall include:

Seller's title deeds (Certificate of Title)

Executed assignment in duplicate

State's consent to assign (obtain in Procedure 3)

Receipt for payment of Property Transfer Tax (obtained in Procedure 4)

Tax Clearance Certificate (obtained in Procedure 4)

 $Form\ DR53\ (gives\ brief\ details\ of\ the\ transaction,\ such\ as\ seller,\ buyer,\ consideration,\ property$

number, rentable value, etc.)

Receipt for payment of transfer fees

In June 2008, the Government of Zambia, following a survey done in 2007 to understand the reason of the backlog at the Lands Registry, implemented a Customer Service Relation Centre and also fully computerized the Land Registry.

The Statutory Instrument No. 53 of 2013 on July 21st, 2013 established a maximum fee of ZMW 15,000 for the registration of assignments and transfers.

ZMW 8,001.62; (1% of property value (registration fee) with a maximum of ZMW15,000 + Deed of Assignment and an authentic copy (276 Fee Units x 0,3 Fee Unit Value x 2))

25 days

[⇒]Takes place simultaneously with previous procedure.

Details - Registering Property in Zambia - Measure of Quality

	Answer	Score
Quality of the land administration index (0-30)		7.0
Reliability of infrastructure index (0-8)		0.0
Type of land registration system in the economy:	Title Registration System	
What is the institution in charge of immovable property registration?	Lands and Deeds Registry (Ministry of Lands, Natural Resources)	
In what format are past and newly issued land records kept at the immovable property registry of the largest business city of the economy —in a paper format or in a computerized format (scanned or fully digital)?	Paper	0.0
Is there a comprehensive and functional electronic database for checking for encumbrances (liens, mortgages, restrictions and the like)?	No	0.0
Institution in charge of the plans showing legal boundaries in the largest business city:	The Survey Department (Ministry of Lands, Natural Resources)	
In what format are past and newly issued cadastral plans kept at the mapping agency of the largest business city of the economy—in a paper format or in a computerized format (scanned or fully digital)?	Paper	0.0
Is there an electronic database for recording boundaries, checking plans and providing cadastral information (geographic information system)?	No	0.0
Is the information recorded by the immovable property registration agency and the cadastral or mapping agency kept in a single database, in different but linked databases or in separate databases?	Separate databases	0.0
Do the immovable property registration agency and cadastral or mapping agency use the same identification number for properties?	No	0.0
Transparency of information index (0-6)		1.5
Who is able to obtain information on land ownership at the agency in charge of immovable property registration in the largest business city?	Anyone who pays the official fee	1.0
Is the list of documents that are required to complete any type of property transaction made publicly available- and if so, how?	Yes, in person	0.0
Link for online access:		
Is the applicable fee schedule for any type of property transaction at the agency in charge of immovable property registration in the largest business city made publicly available-and if so, how?	Yes, in person	0.0
Link for online access:		
Does the agency in charge of immovable property registration agency formally commit to deliver a legally binding document that proves property ownership within a specific timeframe –and if so, how does it communicate the service standard?	No	0.0
Link for online access:		
Is there a specific and independent mechanism for filing complaints about a problem that occurred at the agency in charge of immovable property registration?	No	0.0
Contact information:		
Are there publicly available official statistics tracking the number of transactions at the immovable property registration agency?	No	0.0
Number of property transfers in the largest business city in 2018:		
Who is able to consult maps of land plots in the largest business city?	Anyone who pays the official fee	0.5
Is the applicable fee schedule for accessing maps of land plots made publicly available—and if so, how?	Yes, in person	0.0
Link for online access:		
Does the cadastral/mapping agency formally specifies the timeframe to deliver an updated cadastral plan—and if so, how does it communicate the service standard?	No	0.0

Doing Business 2020	Zambia		
Doing Business 2020	Zamijiu		
Link for online access:			
Is there a specific and independent me cadastral or mapping agency?	echanism for filing complaints about a problem that occurred at the	No	0.0
Contact information:			
Geographic coverage index (0-8)			0.0
Are all privately held land plots in the l registry?	largest business city formally registered at the immovable property	No	0.0
Are all privately held land plots in the	economy formally registered at the immovable property registry?	No	0.0
Are all privately held land plots in the	largest business city mapped?	No	0.0
Are all privately held land plots in the	economy mapped?	No	0.0
Land dispute resolution index (0-8)			5.5
Does the law require that all property them opposable to third parties?	sale transactions be registered at the immovable property registry to make	Yes	1.5
Legal basis:		Section 4 of the Lands and Deeds Registry Act, chapter 185 of the laws of Zambia of 1994, which requires that (1) every document purporting to grant, convey or transfer land or any interest in land, or to be a lease or agreement for lease or permit of occupation of land for a longer term than one year, or to create any charge upon land, whether by way of mortgage or otherwise, or which evidences the satisfaction of any mortgage or charge, and all bills of sale of personal property whereof the grantor remains in apparent possession, unless already registered pursuant to the provisions of "The North-Eastern Rhodesia Lands and Deeds Registration Regulations, 1905" or "The North-Western Rhodesia Lands and Deeds Registry Proclamation, 1910", must be registered within the times hereinafter specified in the Lands and Deeds Registry.	
Is the system of immovable property r	egistration subject to a state or private guarantee?	Yes	0.5
Type of guarantee:		State guarantee	

Legal basis:

Section 34 and 35 of the Lands and Deeds Registry Act, chapter 185 of the laws of Zambia of 1994, which states that (i) no action for possession, or other action for the recovery of any land, shall lie or be sustained against the **Registered Proprietor** holding a Certificate of Title for the estate or interest in respect to which he is registered (with stipulated exceptions); (ii) in any case other than the exceptions, the production of the Register or of a copy of an extract therefrom, certified under the hand and seal of the Registrar, shall be held in every court of law or equity to be an absolute bar and estoppel to any such action against the Registered Proprietor of land the subject of such action, and in respect of which a Certificate of Title has been issued, any rule of law or equity to the contrary notwithstanding; and (iii) after land has become the subject of a Certificate of Title, no title thereto, or to any right, privilege, or easement in, upon or over the same, shall be acquired by possession or user adversely to or in derogation of the title of the Registered

Is there a is a specific, out-of-court compensation mechanism to cover for losses incurred by parties who engaged in good faith in a property transaction based on erroneous information certified by the immovable property registry?

0.0

Proprietor

No

Getting Credit

This topic explores two sets of issues—the strength of credit reporting systems and the effectiveness of collateral and bankruptcy laws in facilitating lending. The most recent round of data collection for the project was completed in May 2019. See the methodology for more information.

What the indicators measure

Strength of legal rights index (0-12)

- Rights of borrowers and lenders through collateral laws (0-10)
- Protection of secured creditors' rights through bankruptcy laws (0-2)

Depth of credit information index (0-8)

 Scope and accessibility of credit information distributed by credit bureaus and credit registries (0-8)

Credit bureau coverage (% of adults)

 Number of individuals and firms listed in largest credit bureau as a percentage of adult population

Credit registry coverage (% of adults)

 Number of individuals and firms listed in credit registry as a percentage of adult population

Case study assumptions

Doing Business assesses the sharing of credit information and the legal rights of borrowers and lenders with respect to secured transactions through 2 sets of indicators. The depth of credit information index measures rules and practices affecting the coverage, scope and accessibility of credit information available through a credit registry or a credit bureau. The strength of legal rights index measures the degree to which collateral and bankruptcy laws protect the rights of borrowers and lenders and thus facilitate lending. For each economy it is first determined whether a unitary secured transactions system exists. Then two case scenarios, case A and case B, are used to determine how a nonpossessory security interest is created, publicized and enforced according to the law. Special emphasis is given to how the collateral registry operates (if registration of security interests is possible). The case scenarios involve a secured borrower, company ABC, and a secured lender, BizBank.

In some economies the legal framework for secured transactions will allow only case A or case B (not both) to apply. Both cases examine the same set of legal provisions relating to the use of movable collateral.

Several assumptions about the secured borrower (ABC) and lender (BizBank) are used:

- ABC is a domestic limited liability company (or its legal equivalent).
- ABC has up to 50 employees.
- ABC has its headquarters and only base of operations in the economy's largest business city. For 11 economies the data are also collected for the second largest business city.
- Both ABC and BizBank are 100% domestically owned.

The case scenarios also involve assumptions. In case A, as collateral for the loan, ABC grants BizBank a nonpossessory security interest in one category of movable assets, for example, its machinery or its inventory. ABC wants to keep both possession and ownership of the collateral. In economies where the law does not allow nonpossessory security interests in movable property, ABC and BizBank use a fiduciary transfer-of-title arrangement (or a similar substitute for nonpossessory security interests).

In case B, ABC grants BizBank a business charge, enterprise charge, floating charge or any charge that gives BizBank a security interest over ABC's combined movable assets (or as much of ABC's movable assets as possible). ABC keeps ownership and possession of the assets.

Getting Credit - Zambia


Indicator	Zambia	Sub-Saharan Africa	OECD high income	Best Regulatory Performance
Strength of legal rights index (0-12)	11	5.1	6.1	12 (5 Economies)
Depth of credit information index (0-8)	8	3.9	6.8	8 (53 Economies)
Credit registry coverage (% of adults)	0.0	8.3	24.4	100.0 (2 Economies)
Credit bureau coverage (% of adults)	9.1	11.0	66.7	100.0 (14 Economies)

Figure - Getting Credit in Zambia - Score



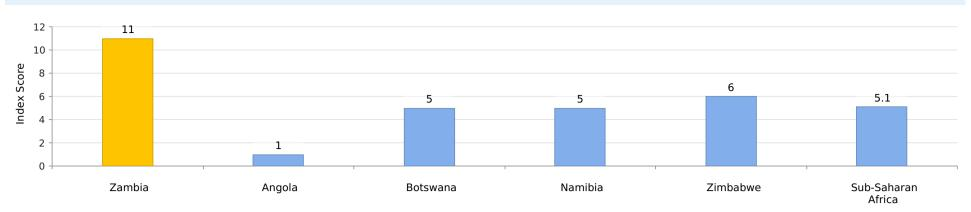
Score - Getting Credit

Figure - Getting Credit in Zambia and comparator economies - Ranking and Score



Note: The ranking of economies on the ease of getting credit is determined by sorting their scores for getting credit. These scores are the sum of the scores for the strength of legal rights index and the depth of credit information index.

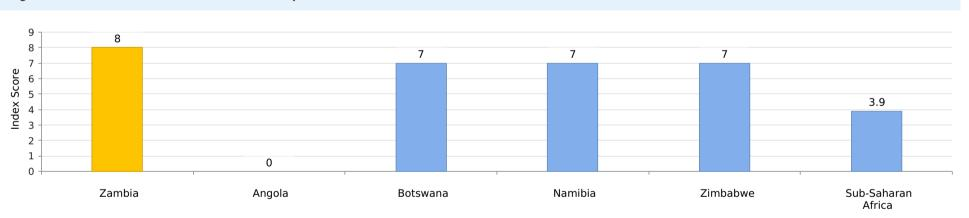
Figure - Legal Rights in Zambia and comparator economies



Details - Legal Rights in Zambia

Strength of legal rights index (0-12)		11
Does an integrated or unified legal framework for secured transactions that extends to the creation, publ to security interests in movable assets exist in the economy?	icity and enforcement of functional equivalents	Yes
Does the law allow businesses to grant a non possessory security right in a single category of movable of collateral?	assets, without requiring a specific description	Yes
Does the law allow businesses to grant a non possessory security right in substantially all of its assets, we collateral?	vithout requiring a specific description of	Yes
May a security right extend to future or after-acquired assets, and does it extend automatically to the prooriginal assets?	oducts, proceeds and replacements of the	Yes
Is a general description of debts and obligations permitted in collateral agreements; can all types of debtand can the collateral agreement include a maximum amount for which the assets are encumbered?	ts and obligations be secured between parties;	Yes
Is a collateral registry in operation for both incorporated and non-incorporated entities, that is unified geo electronic database indexed by debtor's name?	ographically and by asset type, with an	Yes
Does a notice-based collateral registry exist in which all functional equivalents can be registered?		Yes
Does a modern collateral registry exist in which registrations, amendments, cancellations and searches party?	can be performed online by any interested third	Yes
Are secured creditors paid first (i.e. before tax claims and employee claims) when a debtor defaults outs	side an insolvency procedure?	Yes
Are secured creditors paid first (i.e. before tax claims and employee claims) when a business is liquidate	ed?	Yes
Are secured creditors subject to an automatic stay on enforcement when a debtor enters a court-superv protect secured creditors' rights by providing clear grounds for relief from the stay and sets a time limit for	-	No
Does the law allow parties to agree on out of court enforcement at the time a security interest is created the collateral through public auction or private tender, as well as, for the secured creditor to keep the ass		Yes

Figure - Credit Information in Zambia and comparator economies



Details - Credit Information in Zambia

Depth of credit information index (0-8)	Credit bureau	Credit registry	Score
Are data on both firms and individuals distributed?	Yes	No	1
Are both positive and negative credit data distributed?	Yes	No	1
Are data from retailers or utility companies - in addition to data from banks and financial institutions - distributed?	Yes	No	1
Are at least 2 years of historical data distributed? (Credit bureaus and registries that distribute more than 10 years of negative data or erase data on defaults as soon as they are repaid obtain a score of 0 for this component.)	Yes	No	1
Are data on loan amounts below 1% of income per capita distributed?	Yes	No	1
By law, do borrowers have the right to access their data in the credit bureau or credit registry?	Yes	No	1
Can banks and financial institutions access borrowers' credit information online (for example, through an online platform, a system-to-system connection or both)?	Yes	No	1
Are bureau or registry credit scores offered as a value-added service to help banks and financial institutions assess the creditworthiness of borrowers?	Yes	No	1

Note: An economy receives a score of 1 if there is a "yes" to either bureau or registry. If the credit bureau or registry is not operational or covers less than 5% of the adult population, the total score on the depth of credit information index is 0.

Coverage	Credit bureau	Credit registry
Number of individuals	804,709	0
Number of firms	30,357	0
Total	835,066	0
Percentage of adult population	9.1	0.0

Protecting Minority Investors

This topic measures the strength of minority shareholder protections against misuse of corporate assets by directors for their personal gain as well as shareholder rights, governance safeguards and corporate transparency requirements that reduce the risk of abuse. The most recent round of data collection for the project was completed in May 2019. See the methodology for more information.

What the indicators measure

- Extent of disclosure index (0-10): Disclosure, review, and approval requirements for related-party transactions
- Extent of director liability index (0-10): Ability of minority shareholders to sue and hold interested directors liable for prejudicial related-party transactions; Available legal remedies (damages, disgorgement of profits, disqualification from managerial position(s) for one year or more, rescission of the transaction)
- Ease of shareholder suits index (0-10): Access to internal corporate documents; Evidence obtainable during trial and allocation of legal expenses
- Extent of conflict of interest regulation index (0-30): Sum of the extent of disclosure, extent of director liability and ease of shareholder suits indices
- Extent of shareholder rights index (0-6): Shareholders' rights and role in major corporate decisions
- Extent of ownership and control index (0-7): Governance safeguards protecting shareholders from undue board control and entrenchment
- Extent of corporate transparency index (0-7): Corporate transparency on ownership stakes, compensation, audits and financial prospects
- Extent of shareholder governance index (0-20): Sum of the extent of shareholders rights, extent of ownership and control and extent of corporate transparency indices
- Strength of minority investor protection index (0-50): Sum of the extent of conflict of interest regulation and extent of shareholder governance indices

Case study assumptions

To make the data comparable across economies, a case study uses several assumptions about the business and the transaction.

The business (Buyer):

- Is a publicly traded corporation listed on the economy's most important stock exchange.
- Has a board of directors and a chief executive officer (CEO) who may legally act on behalf of Buyer where permitted, even if this is not specifically required by law.
- Has a supervisory board in economies with a two-tier board system on which Mr. James appointed 60% of the shareholder-elected members.
- Has not adopted bylaws or articles of association that go beyond the minimum requirements. Does not follow codes, principles, recommendations or guidelines that are not mandatory.
- Is a manufacturing company with its own distribution network.

The transaction involves the following details:

- Mr. James owns 60% of Buyer, sits on Buyer's board of directors and elected two directors to Buyer's five-member board.
- Mr. James also owns 90% of Seller, a company that operates a chain of retail hardware stores. Seller recently closed a large number of its stores.
- Mr. James proposes that Buyer purchase Seller's unused fleet of trucks to expand Buyer's distribution of its food products, a proposal to which Buyer agrees. The price is equal to 10% of Buyer's assets and is higher than the market value.
- The proposed transaction is part of the company's principal activity and is not outside the authority of the company.
- Buyer enters into the transaction. All required approvals are obtained, and all required disclosures made—that is, the transaction was not entered into fraudulently.
- The transaction causes damages to Buyer. Shareholders sue Mr. James and the executives and directors that approved the transaction.

Protecting Minority Investors - Zambia

Stock exchange information

Stock exchange	Lusaka Securities Exchange
Stock exchange URL	http://www.luse.co.zm
Listed firms with equity securities	23
City Covered	Lusaka

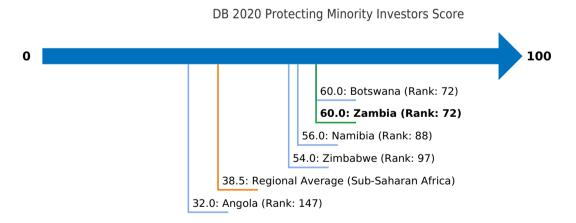
Indicator	Zambia	Sub-Saharan Africa	OECD high income	Best Regulatory Performance
Extent of disclosure index (0-10)	4.0	5.5	6.5	10 (13 Economies)
Extent of director liability index (0-10)	6.0	3.5	5.3	10 (3 Economies)
Ease of shareholder suits index (0-10)	7.0	5.5	7.3	10 (Djibouti)
Extent of shareholder rights index (0-6)	4.0	1.8	4.7	6 (19 Economies)
Extent of ownership and control index (0-7)	5.0	1.4	4.5	7 (9 Economies)
Extent of corporate transparency index (0-7)	4.0	1.5	5.7	7 (13 Economies)

Figure - Protecting Minority in Zambia - Score



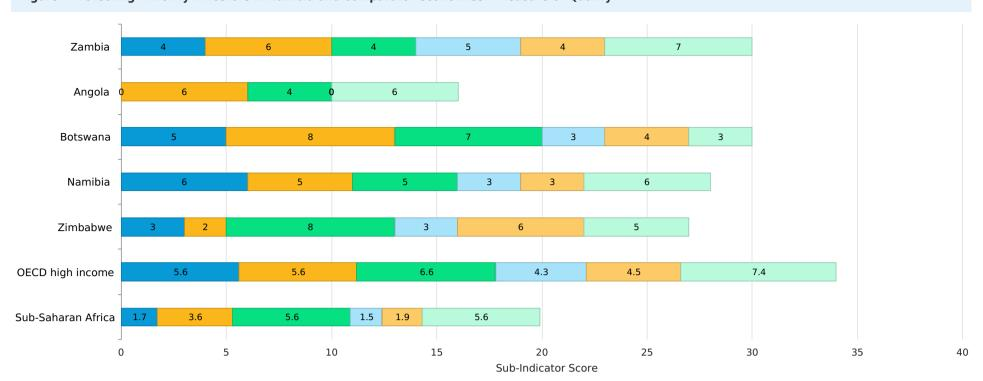
Score - Protecting Minority Investors

Figure - Protecting Minority Investors in Zambia and comparator economies - Ranking and Score



Note: The ranking of economies on the strength of minority investor protections is determined by sorting their scores for protecting minority investors. These scores are the simple average of the scores for the extent of conflict of interest regulation index and the extent of shareholder governance index.

Figure - Protecting Minority Investors in Zambia and comparator economies - Measure of Quality



Extent of corporate transparency index (0-7) — Extent of director liability index (0-10) — Extent of disclosure index (0-10) — Extent of ownership and control index (0-7) — Extent of shareholder rights index (0-6) — Ease of shareholder suits index (0-10)

Details - Protecting Minority Investors in Zambia - Measure of Quality

	Answer	Score
Extent of conflict of interest regulation index (0-30)		
Extent of disclosure index (0-10)		4.0
Whose decision is sufficient to approve the Buyer-Seller transaction? (0-3)	Board of directors excluding interested members	2.0
Must an external body review the terms of the transaction before it takes place? (0-1)	No	0.0
Must Mr. James disclose his conflict of interest to the board of directors? (0-2)	Full disclosure of all material facts	2.0
Must Buyer disclose the transaction in periodic filings (e.g. annual reports)? (0-2)	No disclosure obligation	0.0
Must Buyer immediately disclose the transaction to the public? (0-2)	No disclosure obligation	0.0
Extent of director liability index (0-10)		6.0
Can shareholders representing 10% of Buyer's share capital sue for the damage the transaction caused to Buyer? (0-1)	Yes	1.0
Can shareholders hold Mr. James liable for the damage the transaction caused to Buyer? (0-2)	Liable if negligent	1.0
Can shareholders hold the other directors liable for the damage the transaction caused to Buyer? (0-2)	Liable if unfair or prejudicial	2.0
Must Mr. James pay damages for the harm caused to Buyer upon a successful claim by shareholders? (0-1)	Yes	1.0
Must Mr. James repay profits made from the transaction upon a successful claim by shareholders? (0-1)	Yes	1.0
Is Mr. James disqualified upon a successful claim by shareholders? (0-1)	No	0.0
Can a court void the transaction upon a successful claim by shareholders? (0-2)	Only in case of fraud or bad faith	0.0
Ease of shareholder suits index (0-10)		7.0
Before suing, can shareholders representing 10% of Buyer's share capital inspect the transaction documents? (0-1)	No	0.0
Can the plaintiff obtain any documents from the defendant and witnesses at trial? (0-3)	Any relevant document	3.0
Can the plaintiff request categories of documents from the defendant without identifying specific ones? (0-1)	No	0.0
Can the plaintiff directly question the defendant and witnesses at trial? (0-2)	Yes	2.0
Is the level of proof required for civil suits lower than that of criminal cases? (0-1)	Yes	1.0
Can shareholder plaintiffs recover their legal expenses from the company? (0-2)	Yes if successful	1.0
Extent of shareholder governance index (0-20)		
Extent of shareholder rights index (0-6)		4.0
Does the sale of 51% of Buyer's assets require shareholder approval?	No	0.0
Can shareholders representing 10% of Buyer's share capital call for a meeting of shareholders?	Yes	1.0
Must Buyer obtain its shareholders' approval every time it issues new shares?	No	0.0
Do shareholders automatically receive preemption rights every time Buyer issues new shares?	Yes	1.0
Do shareholders elect and dismiss the external auditor?	Yes	1.0
Are changes to the rights of a class of shares only possible if the holders of the affected shares approve?	Yes	1.0
Extent of ownership and control index (0-7)		5.0
Is it forbidden to appoint the same individual as CEO and chairperson of the board of directors?	Yes	1.0

Doing Business 2020 Zambia		
Must the board of directors include independent and nonexecutive board members?	No	0.0
Can shareholders remove members of the board of directors without cause before the end of their term?	Yes	1.0
Must the board of directors include a separate audit committee exclusively comprising board members?	Yes	1.0
Must a potential acquirer make a tender offer to all shareholders upon acquiring 50% of Buyer?	Yes	1.0
Must Buyer pay declared dividends within a maximum period set by law?	No	0.0
Is a subsidiary prohibited from acquiring shares issued by its parent company?	Yes	1.0
Extent of corporate transparency index (0-7)		4.0
Must Buyer disclose direct and indirect beneficial ownership stakes representing 5%?	Yes	1.0
Must Buyer disclose information about board members' primary employment and directorships in other companies?	Yes	1.0
Must Buyer disclose the compensation of individual managers?	No	0.0
Must a detailed notice of general meeting be sent 21 days before the meeting?	No	0.0
Can shareholders representing 5% of Buyer's share capital put items on the general meeting agenda?	No	0.0
Must Buyer's annual financial statements be audited by an external auditor?	Yes	1.0
Must Buyer disclose its audit reports to the public?	Yes	1.0

[5] Paying Taxes

This topic records the taxes and mandatory contributions that a medium-size company must pay or withhold in a given year, as well as the administrative burden of paying taxes and contributions and complying with postfiling procedures (VAT refund and tax audit). The most recent round of data collection for the project was completed in May 2019 covering for the Paying Taxes indicator calendar year 2018 (January 1, 2018 – December 31, 2018). See the methodology for more information.

What the indicators measure

Tax payments for a manufacturing company in 2018 (number per year adjusted for electronic and joint filing and payment)

- Total number of taxes and contributions paid or withheld, including consumption taxes (value added tax, sales tax or goods and service tax)
- Method and frequency of filing and payment

Time required to comply with 3 major taxes (hours per year)

- Collecting information, computing tax payable
- Preparing separate tax accounting books, if required
- Completing tax return, filing with agencies
- Arranging payment or withholding

Total tax and contribution rate (% of commercial profits)

- Profit or corporate income tax
- Social contributions, labor taxes paid by employer
- Property and property transfer taxes
- Dividend, capital gains, financial transactions taxes
- Waste collection, vehicle, road and other taxes

Postfiling Index

- Time to comply with VAT refund (hours)
- Time to obtain VAT refund (weeks)
- Time to comply with a corporate income tax correction (hours)
- Time to complete a corporate income tax correction (weeks)

Case study assumptions

Using a case scenario, *Doing Business* records taxes and mandatory contributions a medium size company must pay in a year, and measures the administrative burden of paying taxes, contributions and dealing with postfiling processes. Information is also compiled on frequency of filing and payments, time taken to comply with tax laws, time taken to comply with the requirements of postfiling processes and time waiting.

To make data comparable across economies, several assumptions are used:

- TaxpayerCo is a medium-size business that started operations on January 1, 2017. It produces ceramic flowerpots and sells them at retail. All taxes and contributions recorded are paid in the second year of operation (calendar year 2018). Taxes and mandatory contributions are measured at all levels of government.

The VAT refund process:

- In June 2018, TaxpayerCo. makes a large capital purchase: the value of the machine is 65 times income per capita of the economy. Sales are equally spread per month (1,050 times income per capita divided by 12) and cost of goods sold are equally expensed per month (875 times income per capita divided by 12). The machinery seller is registered for VAT and excess input VAT incurred in June will be fully recovered after four consecutive months if the VAT rate is the same for inputs, sales and the machine and the tax reporting period is every month. Input VAT will exceed Output VAT in June 2018.

The corporate income tax audit process:

- An error in calculation of income tax liability (for example, use of incorrect tax depreciation rates, or incorrectly treating an expense as tax deductible) leads to an incorrect income tax return and a corporate income tax underpayment. TaxpayerCo. discovered the error and voluntarily notified the tax authority. The value of the underpaid income tax liability is 5% of the corporate income tax liability due. TaxpayerCo. submits corrected information after the deadline for submitting the annual tax return, but within the tax assessment period.


Paying Taxes - Zambia

Indicator	Zambia	Sub-Saharan Africa	OECD high income	Best Regulatory Performance
Payments (number per year)	11	36.6	10.3	3 (2 Economies)
Time (hours per year)	158	280.6	158.8	49 (3 Economies)
Total tax and contribution rate (% of profit)	15.6	47.3	39.9	26.1 (33 Economies)
Postfiling index (0-100)	85.9	54.7	86.7	None in 2018/19

Figure - Paying Taxes in Zambia - Score

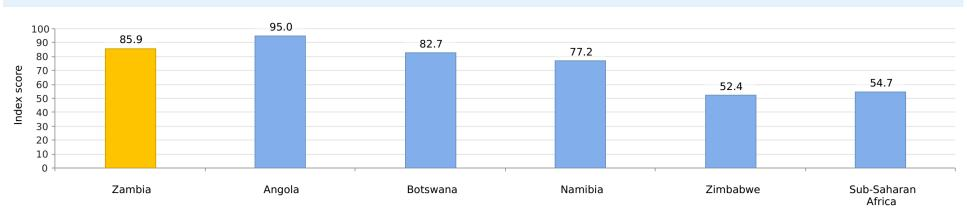


Figure - Paying Taxes in Zambia and comparator economies - Ranking and Score



Note: The ranking of economies on the ease of paying taxes is determined by sorting their scores for paying taxes. These scores are the simple average of the scores for each of the component indicators, with a threshold and a nonlinear transformation applied to one of the component indicators, the total tax and contribution rate. The threshold is defined as the total tax and contribution rate at the 15th percentile of the overall distribution for all years included in the analysis up to and including Doing Business 2015, which is 26.1%. All economies with a total tax and contribution rate below this threshold receive the same score as the economy at the threshold.

Figure - Paying Taxes in Zambia and comparator economies - Measure of Quality



Details - Paying Taxes in Zambia

Tax or mandatory contribution	Payments (number)	Notes on Payments	Time (hours)	Statutory tax rate	Tax base	Total tax and contribution rate (% of profit)	Notes on TTCR
Pension contribution	1.0	online	48.0	5%	gross salaries	5.64	
Workers's compensation contribution	1.0			4.22%	gross salaries	4.76	
Property transfer tax	1.0			5%	sale price	3.03	
Corporate income tax	1.0	online	44.0	35%	taxable profit	2.02	
Tax on interest	0.0	withheld		15%	interest income	0.38	included in other taxes
Business Levy	1.0			various rates	fixed fee	0.06	
Road traffic commission	4.0			ZMW135 per quarter		0.05	
Social security contributions on employees	0.0	paid jointly		5%	gross salaries	0.00	
Fuel tax	1.0			15%	fuel cost	0.00	
Value added tax (VAT)	1.0	online	66.0	16%	value added	0.00	not included
Totals	11		158			15.6	

Details - Paying Taxes in Zambia - Tax by Type

Taxes by type	Answer
Profit tax (% of profit)	2.0
Labor tax and contributions (% of profit)	10.4
Other taxes (% of profit)	3.1

Details - Paying Taxes in Zambia - Measure of Quality

	Answer	Score
Postfiling index (0-100)		85.9
VAT refunds		
Does VAT exist?	Yes	
Does a VAT refund process exist per the case study?	Yes	
Restrictions on VAT refund process	none	
Percentage of cases exposed to a VAT audit (%)	75% - 100%	
Is there a mandatory carry forward period?	No	
Time to comply with VAT refund (hours)	10.0	80.0
Time to obtain VAT refund (weeks)	20.0	67.0
Corporate income tax audits		
Does corporate income tax exist?	Yes	
Percentage of cases exposed to a corporate income tax audit (%)	0% - 24%	
Time to comply with a corporate income tax correction (hours)	3.3	96.8
Time to complete a corporate income tax correction (weeks)	No tax audit per case study scenario	100

Notes: Names of taxes have been standardized. For instance income tax, profit tax, tax on company's income are all named corporate income tax in this table. The hours for VAT include all the VAT and sales taxes applicable.

The hours for Social Security include all the hours for labor taxes and mandatory contributions in general.

The postfiling index is the average of the scores on time to comply with VAT refund, time to obtain a VAT refund, time to comply with a corporate income tax correction and time to complete a corporate income tax correction.

N/A = Not applicable.

Trading across Borders

Doing Business records the time and cost associated with the logistical process of exporting and importing goods. Doing Business measures the time and cost (excluding tariffs) associated with three sets of procedures—documentary compliance, border compliance and domestic transport—within the overall process of exporting or importing a shipment of goods. The most recent round of data collection for the project was completed in May 2019. See the methodology for more information.

What the indicators measure

Documentary compliance

- Obtaining, preparing and submitting documents during transport, clearance, inspections and port or border handling in origin economy
- Obtaining, preparing and submitting documents required by destination economy and any transit economies
- Covers all documents required by law and in practice, including electronic submissions of information

Border compliance

- Customs clearance and inspections
- Inspections by other agencies (if applied to more than 20% of shipments)
- Handling and inspections that take place at the economy's port or border

Domestic transport

- Loading or unloading of the shipment at the warehouse or port/border
- Transport between warehouse and port/border
- Traffic delays and road police checks while shipment is en route

Case study assumptions

To make the data comparable across economies, a few assumptions are made about the traded goods and the transactions:

Time: Time is measured in hours, and 1 day is 24 hours (for example, 22 days are recorded as 22×24=528 hours). If customs clearance takes 7.5 hours, the data are recorded as is. Alternatively, suppose documents are submitted to a customs agency at 8:00a.m., are processed overnight and can be picked up at 8:00a.m. the next day. The time for customs clearance would be recorded as 24 hours because the actual procedure took 24 hours.

Cost: Insurance cost and informal payments for which no receipt is issued are excluded from the costs recorded. Costs are reported in U.S. dollars. Contributors are asked to convert local currency into U.S. dollars based on the exchange rate prevailing on the day they answer the questionnaire. Contributors are private sector experts in international trade logistics and are informed about exchange rates.

Assumptions of the case study:

- For all 190 economies covered by *Doing Business*, it is assumed a shipment is in a warehouse in the largest business city of the exporting economy and travels to a warehouse in the largest business city of the importing economy.
- It is assumed each economy imports 15 metric tons of containerized auto parts (HS 8708) from its natural import partner—the economy from which it imports the largest value (price times quantity) of auto parts. It is assumed each economy exports the product of its comparative advantage (defined by the largest export value) to its natural export partner—the economy that is the largest purchaser of this product. Shipment value is assumed to be \$50,000.
- The mode of transport is the one most widely used for the chosen export or import product and the trading partner, as is the seaport or land border crossing.
- All electronic information submissions requested by any government agency in connection with the shipment are considered to be documents obtained, prepared and submitted during the export or import process.
- A port or border is a place (seaport or land border crossing) where merchandise can enter or leave an economy.
- Relevant government agencies include customs, port authorities, road police, border guards, standardization agencies, ministries or departments of agriculture or industry, national security agencies and any other government authorities.

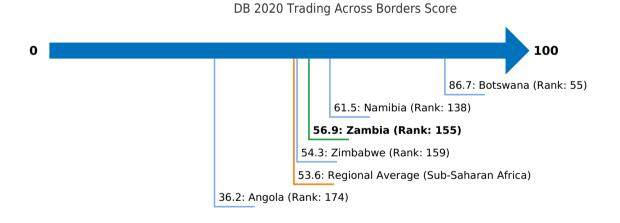
Trading across Borders - Zambia

Indicator	Zambia	Sub-Saharan Africa	OECD high income	Best Regulatory Performance
Time to export: Border compliance (hours)	120	97.1	12.7	1 (19 Economies)
Cost to export: Border compliance (USD)	370	603.1	136.8	0 (19 Economies)
Time to export: Documentary compliance (hours)	96	71.9	2.3	1 (26 Economies)
Cost to export: Documentary compliance (USD)	200	172.5	33.4	0 (20 Economies)
Time to import: Border compliance (hours)	120	126.2	8.5	1 (25 Economies)
Cost to import: Border compliance (USD)	380	690.6	98.1	0 (28 Economies)
Time to import: Documentary compliance (hours)	72	96.1	3.4	1 (30 Economies)
Cost to import: Documentary compliance (USD)	175	287.2	23.5	0 (30 Economies)

Figure - Trading across Borders in Zambia - Score

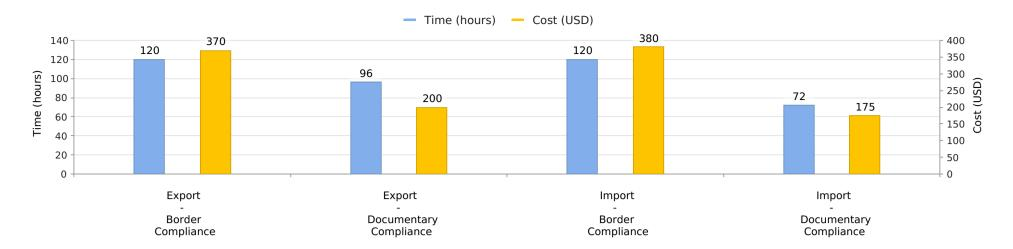


Figure - Trading across Borders in Zambia and comparator economies - Ranking and Score



Note: The ranking of economies on the ease of trading across borders is determined by sorting their scores for trading across borders. These scores are the simple average of the scores for the time and cost for documentary compliance and border compliance to export and import.

Figure - Trading across Borders in Zambia - Time and Cost



Details - Trading across Borders in Zambia

Characteristics	Export	Import
Product	HS 74 : Copper and articles thereof	HS 8708: Parts and accessories of motor vehicles
Trade partner	Switzerland	South Africa
Border	Chirundu border crossing	Chirundu border crossing
Distance (km)	137	137
Domestic transport time (hours)	7	7
Domestic transport cost (USD)	283	325

Details - Trading across Borders in Zambia - Components of Border Compliance

	Time to Complete (hours)	Associated Costs (USD)
Export: Clearance and inspections required by customs authorities	96.0	170.0
Export: Clearance and inspections required by agencies other than customs	0.0	0.0
Export: Port or border handling	72.0	200.0
Import: Clearance and inspections required by customs authorities	96.0	180.0
Import: Clearance and inspections required by agencies other than customs	0.0	0.0
Import: Port or border handling	96.0	200.0

Details - Trading across Borders in Zambia - Trade Documents

Export	Import
Bill of lading	Bill of lading (in land)
EUR 1 - Certificate of origin	Commercial invoice
Certificate of origin	Customs Import Declaration (CE 20 Declaration)
Commercial invoice	Packing list
Customs Export Declaration (CE20 Form)	Road manifest
Transit entry documents (South Africa & Zimbabwe)	Transit documents
Road manifest	Proof of payment of customs fees and duties
SOLAS certificate	Release order

m Enforcing Contracts

The enforcing contracts indicator measures the time and cost for resolving a commercial dispute through a local first-instance court, and the quality of judicial processes index, evaluating whether each economy has adopted a series of good practices that promote quality and efficiency in the court system. The most recent round of data collection was completed in May 2019. See the methodology for more information.

What the indicators measure

Time required to enforce a contract through the courts (calendar days)

- Time to file and serve the case
- Time for trial and to obtain the judgment
- Time to enforce the judgment

Cost required to enforce a contract through the courts (% of claim value)

- Average attorney fees
- Court costs
- Enforcement costs

Quality of judicial processes index (0-18)

- Court structure and proceedings (-1-5)
- Case management (0-6)
- Court automation (0-4)
- Alternative dispute resolution (0-3)

Case study assumptions

The dispute in the case study involves the breach of a sales contract between two domestic businesses. The case study assumes that the court hears an expert on the quality of the goods in dispute. This distinguishes the case from simple debt enforcement.

To make the data on the time and comparable across economies, several assumptions about the case are used:

- The dispute concerns a lawful transaction between two businesses (Seller and Buyer), both located in the economy's largest business city. For 11 economies the data are also collected for the second largest business city.
- The Buyer orders custom-made furniture, then fails to pay alleging that the goods are not of adequate quality.
- The value of the dispute is 200% of the income per capita or the equivalent in local currency of USD 5,000, whichever is greater.
- The Seller sues the Buyer before the court with jurisdiction over commercial cases worth 200% of income per capita or \$5,000 whichever is greater.
- The Seller requests the pretrial attachment of the defendant's movable assets to secure the claim.
- The claim is disputed on the merits because of Buyer's allegation that the quality of the goods was not adequate.
- The judge decides in favor of the seller; there is no appeal.
- The Seller enforces the judgment through a public sale of the Buyer's movable assets.

Enforcing Contracts - Zambia

Standardized Case

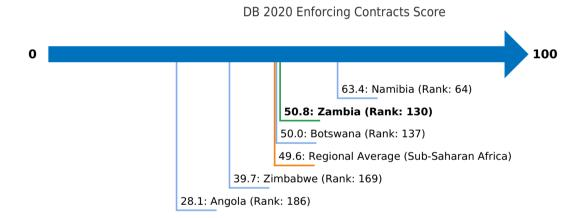
Claim value	ZMW 53,454
Court name	Lusaka Magistrates Court
City Covered	Lusaka

Indicator	Zambia	Sub-Saharan Africa	OECD high income	Best Regulatory Performance
Time (days)	611	654.9	589.6	120 (Singapore)
Cost (% of claim value)	38.7	41.6	21.5	0.1 (Bhutan)
Quality of judicial processes index (0-18)	6.5	6.9	11.7	None in 2018/19

Figure - Enforcing Contracts in Zambia - Score



Figure - Enforcing Contracts in Zambia and comparator economies - Ranking and Score



Note: The ranking of economies on the ease of enforcing contracts is determined by sorting their scores for enforcing contracts. These scores are the simple average of the scores for each of the component indicators.

Figure - Enforcing Contracts in Zambia - Time and Cost

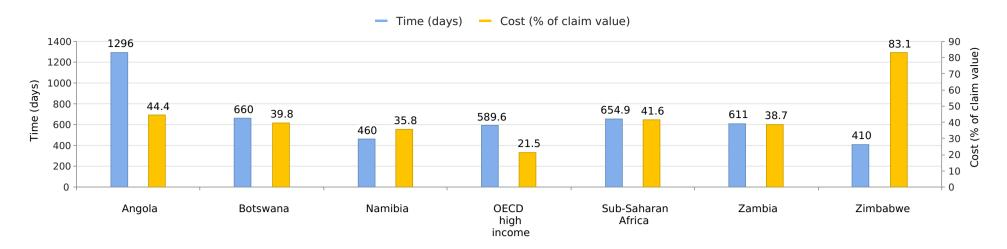
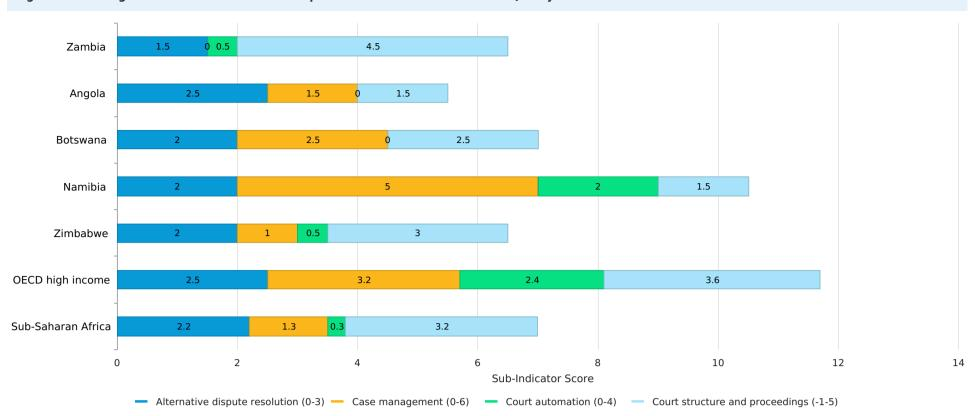


Figure - Enforcing Contracts in Zambia and comparator economies - Measure of Quality



Details - Enforcing Contracts in Zambia

	Indicator
Time (days)	611
Filing and service	21
Trial and judgment	470
Enforcement of judgment	120
Cost (% of claim value)	38.7
Attorney fees	23.7
Court fees	5
Enforcement fees	10
Quality of judicial processes index (0-18)	6.5
Court structure and proceedings (-1-5)	4.5
Case management (0-6)	0.0
Court automation (0-4)	0.5
Alternative dispute resolution (0-3)	1.5

Details - Enforcing Contracts in Zambia - Measure of Quality

	Answer	Score
Quality of judicial processes index (0-18)		6.5
Court structure and proceedings (-1-5)		4.5
1. Is there a court or division of a court dedicated solely to hearing commercial cases?	Yes	1.5
2. Small claims court		1.5
2.a. Is there a small claims court or a fast-track procedure for small claims?	Yes	
2.b. If yes, is self-representation allowed?	Yes	
3. Is pretrial attachment available?	Yes	1.0
4. Are new cases assigned randomly to judges?	Yes, but manual	0.5
5. Does a woman's testimony carry the same evidentiary weight in court as a man's?	Yes	0.0
Case management (0-6)		0.0
1. Time standards		0.0
1.a. Are there laws setting overall time standards for key court events in a civil case?	Yes	
1.b. If yes, are the time standards set for at least three court events?	No	
1.c. Are these time standards respected in more than 50% of cases?	Yes	
2. Adjournments		0.0
2.a. Does the law regulate the maximum number of adjournments that can be granted?	No	
2.b. Are adjournments limited to unforeseen and exceptional circumstances?	No	
2.c. If rules on adjournments exist, are they respected in more than 50% of cases?	n.a.	
3. Can two of the following four reports be generated about the competent court: (i) time to disposition report; (ii) clearance rate report; (iii) age of pending cases report; and (iv) single case progress report?	No	0.0
4. Is a pretrial conference among the case management techniques used before the competent court?	No	0.0
5. Are there any electronic case management tools in place within the competent court for use by judges?	No	0.0
6. Are there any electronic case management tools in place within the competent court for use by lawyers?	No	0.0
Court automation (0-4)		0.5
1. Can the initial complaint be filed electronically through a dedicated platform within the competent court?	No	0.0
2. Is it possible to carry out service of process electronically for claims filed before the competent court?	No	0.0
3. Can court fees be paid electronically within the competent court?	No	0.0
4. Publication of judgments		0.5
4.a Are judgments rendered in commercial cases at all levels made available to the general public through publication in official gazettes, in newspapers or on the internet or court website?	No	
4.b. Are judgments rendered in commercial cases at the appellate and supreme court level made available to the general public through publication in official gazettes, in newspapers or on the internet or court website?	Yes	
Alternative dispute resolution (0-3)		1.5
1. Arbitration		1.5
1.a. Is domestic commercial arbitration governed by a consolidated law or consolidated chapter or section of the applicable code of civil procedure encompassing substantially all its aspects?	Yes	
1.b. Are there any commercial disputes—aside from those that deal with public order or public policy—that cannot be submitted to arbitration?	No	
1.c. Are valid arbitration clauses or agreements usually enforced by the courts?	Yes	

Doing Business 2020	Zambia		
2. Mediation/Conciliation			0.0
2.a. Is voluntary mediat	on or conciliation available?	No	
2.b. Are mediation, conciliation or both governed by a consolidated law or consolidated chapter or section of the applicable code of civil procedure encompassing substantially all their aspects (for example, definition, aim and scope of application, desig		n.a.	
	ncentives for parties to attempt mediation or conciliation (i.e., if mediation or l, a refund of court filing fees, income tax credits or the like)?	n.a.	



Resolving Insolvency

Doing Business studies the time, cost and outcome of insolvency proceedings involving domestic legal entities. These variables are used to calculate the recovery rate, which is recorded as cents on the dollar recovered by secured creditors through reorganization, liquidation or debt enforcement (foreclosure or receivership) proceedings. To determine the present value of the amount recovered by creditors, Doing Business uses the lending rates from the International Monetary Fund, supplemented with data from central banks and the Economist Intelligence Unit. The most recent round of data collection was completed in May 2019. See the methodology for more information.

What the indicators measure

Time required to recover debt (years)

- Measured in calendar years
- Appeals and requests for extension are included

Cost required to recover debt (% of debtor's estate)

- Measured as percentage of estate value
- Court fees
- Fees of insolvency administrators
- Lawyers' fees
- Assessors' and auctioneers' fees
- Other related fees

Outcome

 Whether business continues operating as a going concern or business assets are sold piecemeal

Recovery rate for creditors

- Measures the cents on the dollar recovered by secured creditors
- Outcome for the business (survival or not) determines the maximum value that can be recovered
- Official costs of the insolvency proceedings are deducted
- Depreciation of furniture is taken into account
- Present value of debt recovered

Strength of insolvency framework index (0-16)

- Sum of the scores of four component indices:
- Commencement of proceedings index (0-3)
- Management of debtor's assets index (0-6)
- Reorganization proceedings index (0-3)
- Creditor participation index (0-4)

Case study assumptions

To make the data on the time, cost and outcome comparable across economies, several assumptions about the business and the case are used:

- A hotel located in the largest city (or cities) has 201 employees and 50 suppliers. The hotel experiences financial difficulties.
- The value of the hotel is 100% of the income per capita or the equivalent in local currency of USD 200,000, whichever is greater.
- The hotel has a loan from a domestic bank, secured by a mortgage over the hotel's real estate. The hotel cannot pay back the loan, but makes enough money to operate otherwise.

In addition, Doing Business evaluates the quality of legal framework applicable to judicial liquidation and reorganization proceedings and the extent to which best insolvency practices have been implemented in each economy covered.

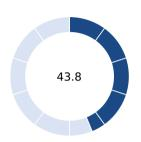
Resolving Insolvency - Zambia

Indicator	Zambia	Sub-Saharan Africa	OECD high income	Best Regulatory Performance
Recovery rate (cents on the dollar)	51.0	20.5	70.2	92.9 (Norway)
Time (years)	1.0	2.9	1.7	0.4 (Ireland)
Cost (% of estate)	9.0	22.8	9.3	1.0 (Norway)
Outcome (0 as piecemeal sale and 1 as going concern)	0			
Strength of insolvency framework index (0-16)	7.0	6.5	11.9	None in 2018/19

Figure - Resolving Insolvency in Zambia - Score

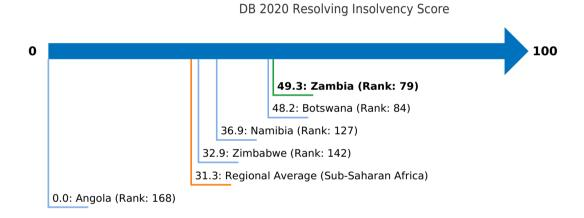


Recovery rate



Strength of insolvency framework index

Figure - Resolving Insolvency in Zambia and comparator economies - Ranking and Score



Note: The ranking of economies on the ease of resolving insolvency is determined by sorting their scores for resolving insolvency. These scores are the simple average of the scores for the recovery rate and the strength of insolvency framework index.

Figure - Resolving Insolvency in Zambia - Time and Cost

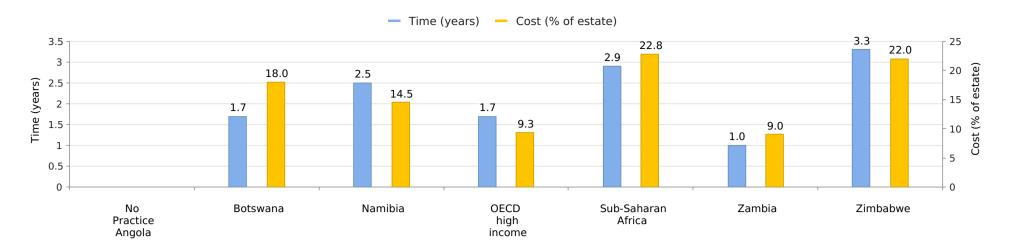
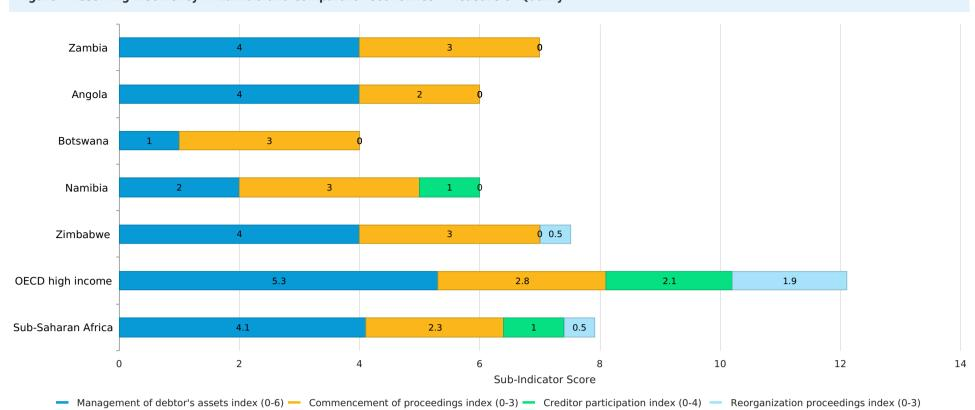
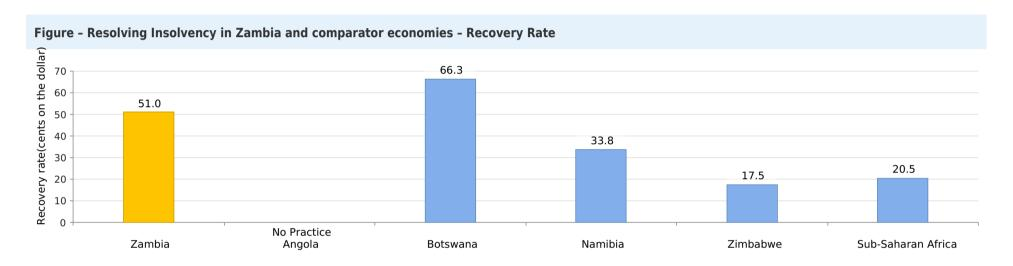


Figure - Resolving Insolvency in Zambia and comparator economies - Measure of Quality



Note: Even if the economy's legal framework includes provisions related to insolvency proceedings (liquidation or reorganization), the economy receives 0 points for the strength of insolvency framework index, if time, cost and outcome indicators are recorded as "no practice."



Details - Resolving Insolvency in Zambia

Indicator	Answer	Score
Proceeding	foreclosure	Banks are much more prone to engage a mortgage action (foreclosure) than to appoint or ask for the court appointment of a receiver. This is because foreclosures are very straight forward. By contrast, if you appoint a receiver, it is much more likely that the proceedings will be contested (e.g. whether the receiver is fulfilling its tasks, appointment of the receiver itself). The secured creditor has 2 options: go to the commercial court or to the general court. The commercial court is much faster because they follow fast-track procedures.
Outcome	piecemeal sale	The hotel will stop operating and Mirage's assets will be sold piecemeal in a public auction conducted by BizBank's appointed lawyer upon the completion of the foreclosure proceeding.
Time (in years)	1.0	The foreclosure procedure until BizBank is repaid some or all of the money owed to it takes approximate 1 year in total. After Mirage's default, it will take 3 months until the status conference where the judge verifies that all the required documents are in the file. Then, it will take 3-6 months to schedule a hearing. After the hearing, the judgement will be orally pronounced and will be issued in a written form in 3 months. The judgment usually incorporates a grace period (30-90 days) for the debtor to pay. After 8 to 11 months, you can enforce the judgment and as the real estate sector is in a booming period, so it is easy and fast to sell and find a buyer. The sale will be advertised in the newspaper by the bailiff and bids will be submitted and negotiated with the bank, which can be done in 1 month. In the case of an appeal, the process could take up to one more year but appeals are quite unusual.
Cost (% of estate)	9.0	The costs associated with the case would amount to approximately 9% of the value of the debtor's estate. Main component of the cost is the attorney fees (up to 5%), auctioneer fee (up to 5%) and court or government fees (1%). If BizBank appoints a lawyer to conduct the auction, no auctioneer fee will be added, but attorney fee will increase.
Recovery rate (cents on the dollar)		51.0

Details - Resolving Insolvency in Zambia - Measure of Quality

	Answer	Score
Strength of insolvency framework index (0-16)		7.0
Commencement of proceedings index (0-3)		3.0
What procedures are available to a DEBTOR when commencing insolvency proceedings?	(a) Debtor may file for both liquidation and reorganization	1.0
Does the insolvency framework allow a CREDITOR to file for insolvency of the debtor?	(a) Yes, a creditor may file for both liquidation and reorganization	1.0
What basis for commencement of the insolvency proceedings is allowed under the insolvency framework? (a) Debtor is generally unable to pay its debts as they mature (b) The value of debtor's liabilities exceeds the value of its assets	(c) Both (a) and (b) options are available, but only one of them needs to be complied with	1.0
Management of debtor's assets index (0-6)		4.0
Does the insolvency framework allow the continuation of contracts supplying essential goods and services to the debtor?	No	0.0
Does the insolvency framework allow the rejection by the debtor of overly burdensome contracts?	Yes	1.0
Does the insolvency framework allow avoidance of preferential transactions?	Yes	1.0
Does the insolvency framework allow avoidance of undervalued transactions?	No	0.0
Does the insolvency framework provide for the possibility of the debtor obtaining credit after commencement of insolvency proceedings?	Yes	1.0
Does the insolvency framework assign priority to post-commencement credit?	(b) Yes over ordinary unsecured creditors but not over secured creditors	1.0
Reorganization proceedings index (0-3)		0.0
Which creditors vote on the proposed reorganization plan?	(c) Other	0.0
Does the insolvency framework require that dissenting creditors in reorganization receive at least as much as what they would obtain in a liquidation?	No	0.0
Are the creditors divided into classes for the purposes of voting on the reorganization plan, does each class vote separately and are creditors in the same class treated equally?	No	0.0
Creditor participation index (0-4)		0.0
Does the insolvency framework require approval by the creditors for selection or appointment of the insolvency representative?	No	0.0
Does the insolvency framework require approval by the creditors for sale of substantial assets of the debtor?	No	0.0
Does the insolvency framework provide that a creditor has the right to request information from the insolvency representative?	No	0.0
Does the insolvency framework provide that a creditor has the right to object to decisions accepting or rejecting creditors' claims?	No	0.0

Note: Even if the economy's legal framework includes provisions related to insolvency proceedings (liquidation or reorganization), the economy receives 0 points for the strength of insolvency framework index, if time, cost and outcome indicators are recorded as "no practice."

Employing Workers

Doing Business presents detailed data for the employing workers indicators on the Doing Business website (http://www.doingbusiness.org). The study does not present rankings of economies on these indicators or include the topic in the aggregate ease of doing business score or ranking on the ease of doing business.

The most recent round of data collection was completed in May 2019. See the methodology for more information.

What the indicators measure

Hiring

(i) whether fixed-term contracts are prohibited for permanent tasks; (ii) maximum cumulative duration of fixed-term contracts; (iii) length of the maximum probationary period; (iv) minimum wage;(v) ratio of minimum wage to the average value added per worker.

Working hours

(i) maximum number of working days allowed per week; (ii) premiums for work: at night, on a weekly rest day and overtime; (iii) whether there are restrictions on work at night, work on a weekly rest day and for overtime work; (iv) length of paid annual leave.

Redundancy rules

(i) whether redundancy can be basis for terminating workers; (ii) whether employer needs to notify and/or get approval from third party to terminate 1 redundant worker and a group of 9 redundant workers; (iii) whether the law requires employer to reassign or retrain a worker before making worker redundant; (iv) whether priority rules apply for redundancies and reemployment.

Redundancy cost

(i) notice period for redundancy dismissal; (ii) severance payments, and (iii) penalties due when terminating a redundant worker. Data on the availability of unemployment protection for a worker with one year of employment is also collected.

Case study assumptions

To make the data comparable across economies, several assumptions about the worker and the business are used.

The worker:

- Is a cashier in a supermarket or grocery store, age 19, with one year of work experience.
- Is a full-time employee.
- Is not a member of the labor union, unless membership is mandatory.

The business:

- Is a limited liability company (or the equivalent in the economy).
- Operates a supermarket or grocery store in the economy's largest business city. For 11 economies the data are also collected for the second largest business city.
- Has 60 employees.
- Is subject to collective bargaining agreements if such agreements cover more than 50% of the food retail sector and they apply even to firms that are not party to them.
- Abides by every law and regulation but does not grant workers more benefits than those mandated by law, regulation or (if applicable) collective bargaining agreements.

Employing Workers - Zambia

Details - Employing Workers in Zambia

	Answer
Hiring	
Fixed-term contracts prohibited for permanent tasks?	Yes
Maximum length of a single fixed-term contract (months)	No limit
Maximum length of fixed-term contracts, including renewals (months)	No limit
Minimum wage applicable to the worker assumed in the case study (US\$/month)	217.2
Ratio of minimum wage to value added per worker	1.0
Maximum length of probationary period (months)	n.a.
Working hours	
Standard workday	8.5
Maximum number of working days per week	6.0
Premium for night work (% of hourly pay)	4.3
Premium for work on weekly rest day (% of hourly pay)	100.0
Premium for overtime work (% of hourly pay)	50.0
Restrictions on night work?	No
Restrictions on weekly holiday?	No
Restrictions on overtime work?	No
Paid annual leave for a worker with 1 year of tenure (working days)	24.0
Paid annual leave for a worker with 5 years of tenure (working days)	24.0
Paid annual leave for a worker with 10 years of tenure (working days)	24.0
Paid annual leave (average for workers with 1, 5 and 10 years of tenure, in working days)	24.0
Redundancy rules	
Dismissal due to redundancy allowed by law?	Yes
Third-party notification if one worker is dismissed?	Yes
Third-party approval if one worker is dismissed?	No
Third-party notification if nine workers are dismissed?	Yes
Third-party approval if nine workers are dismissed?	No
Retraining or reassignment obligation before redundancy?	No
Priority rules for redundancies?	No
Priority rules for reemployment?	No
Redundancy cost	
Notice period for redundancy dismissal for a worker with 1 year of tenure (weeks of salary)	4.3
Notice period for redundancy dismissal for a worker with 5 years of tenure (weeks of salary)	4.3
Notice period for redundancy dismissal for a worker with 10 years of tenure (weeks of salary)	4.3
Notice period for redundancy dismissal (average for workers with 1, 5 and 10 years of tenure, in weeks of salary)	4.3
Severance pay for redundancy dismissal for a worker with 1 year of tenure (weeks of salary)	8.7
Severance pay for redundancy dismissal for a worker with 5 years of tenure (weeks of salary)	43.3

Doing Business 2020	Zambia	
Community Constitution of		06.7
Severance pay for redundancy disr	missal for a worker with 10 years of tenure (weeks of salary)	86.7
Severance pay for redundancy dismissal (average for workers with 1, 5 and 10 years of tenure, in weeks of salary)		46.2
Unemployment protection after one	e year of employment?	No

Business Reforms in Zambia

From May 2, 2018 to May 1, 2019, 115 economies implemented 294 business regulatory reforms across the 10 areas measured by Doing Business. Reforms inspired by Doing Business have been implemented by economies in all regions. The following are reforms implemented since Doing Business 2008.

 \checkmark = Doing Business reform making it easier to do business. \times = Change making it more difficult to do business.

DB2020

- ✓ **Protecting Minority Investors:** Zambia strengthened minority investor protections by increasing shareholders' rights and role in major corporate decisions and clarifying ownership and control structures.
- Resolving Insolvency: Zambia made resolving insolvency easier by introducing a reorganization procedure and granting debtors the possibility of obtaining post-commencement finance.

DB2019

✓ Enforcing Contracts: Zambia made enforcing contracts easier by making judgments rendered in commercial matters at the appellate and supreme court levels available to the general public online.

DB2018

- ✓ **Getting Credit:** Zambia strengthened access to credit by introducing a new Movable Property Act and by setting up a new collateral registry. The new law implemented a functional secured transactions system. The collateral registry is operational, unified geographically, searchable by a debtor's unique identifier, modern, and notice based.
- **→ Paying Taxes:** Zambia made paying taxes easier by introducing an online platform for filing and paying taxes. Paying taxes was also made less costly through a reduction of the property transfer tax rate.
- Trading across Borders: Zambia made exporting and importing easier by implementing a web-based customs data management platform, ASYCUDA World.

DB2017

- **Dealing with Construction Permits:** Zambia made dealing with construction permits more costly by raising the costs associated with submitting a brief to the environmental agency.
- Registering Property: Zambia made it more affordable to transfer property by decreasing the property

Employing Workers: Zambia eliminated fixed-term contracts for permanent tasks.

DB2016

- X Starting a Business: Zambia made starting a business more difficult by increasing the registration fees.
- Getting Credit: In Zambia the credit bureau began to provide credit scores.
- ✓ Paying Taxes: Zambia made paying taxes easier for companies by implementing electronic filing and payment for VAT. At the same time, Zambia made paying taxes more costly by increasing the property transfer tax rate.
- Trading across Borders: Zambia increased the documentary and border compliance time for both exporting and importing by shifting all clearance authority to a central processing center at the initial stage of implementing a web-based customs platform (ASYCUDA World).

DB2015

- Registering Property: Zambia made transferring property more difficult by increasing the property transfer tax rate.
- Getting Credit: In Zambia, the credit bureau improved access to credit information by starting to exchange credit information with retailers and utilities.
- ✓ Paying Taxes: Zambia made paying taxes easier for companies by abolishing the medical levy and by introducing an online system for filing corporate income tax, VAT and some labor taxes. At the same time, it also increased the property transfer tax.

DB2014

Starting a Business: Zambia made starting a business easier by raising the threshold at which value added tax registration is required.

DB2013

Resolving Insolvency: Zambia strengthened its insolvency process by introducing further qualification requirements for receivers and liquidators and by establishing specific duties and remuneration rules for them.

DB2012

X Registering Property: Zambia made registering property more costly by increasing the property transfer tax rate.

Doing Business 2020

Zambia

DB2011

- ✓ Starting a Business: Zambia eased business start-up by eliminating the minimum capital requirement.
- ✓ **Trading across Borders:** Zambia eased trade by implementing a one-stop border post with Zimbabwe, launching web-based submission of customs declarations and introducing scanning machines at border posts.
- ✓ **Enforcing Contracts:** Zambia improved contract enforcement by introducing an electronic case management system in the courts that provides electronic referencing of cases, a database of laws, real-time court reporting and public access to court records.

DB2010

✓ **Getting Credit:** Zambia improved its credit information system by making it mandatory for banks and nonbank financial institutions registered with the central bank to use credit reference reports and to provide data to the credit bureau.

DB2009

- Starting a Business: Zambia reduced the time required to start a business by revamping the company registry and creating a one-stop shop.
- Registering Property: Zambia reduced the time required to register property by computerizing its land registry and by setting up a customer service center to eliminate the backlog of registration requests.
- **Paying Taxes:** Zambia made paying taxes easier for companies through amendments to update, strengthen and remove ambiguities in the income tax law and to enhance the effectiveness of tax administration. Other changes reduced the depreciation allowance for capital equipment, introduced ring-fencing for capital expenditure on new projects and reduced the value added tax rate.

DB2008

✓ Dealing with Construction Permits: Zambia made dealing with construction permits easier by reducing the time required to obtain utility connections.

Employing Workers: Zambia increased mandatory paid annual leave.

Doing Business 2020 is the 17th in a series
of annual studies investigating the regulations
that enhance business activity and those that
constrain it. It provides quantitative indicators covering
12 areas of the business environment in 190 economies. The
goal of the Doing Business series is to provide objective data for
use by governments in designing sound business regulatory policies
and to encourage research on the important dimensions of the regulatory
environment for firms.

www.doingbusiness.org



ISBN 978-1-4648-1440-2



SKU 211440